

# **Australian Government**

# **Department of Veterans' Affairs**

# **DVA PENSIONER SUMMARY**

Pensions paid under the Veterans' Entitlements Act 1986

**MARCH 2020** 

#### Notes - DVA Pensioner Summary - March 2020

#### **Method of extraction**

The data used for this publication were extracted using "the current date" method of extraction which read data as at 03/04/2020. Please note that figures can be slightly overstated because of normal delays in processing death cases.

Data are extracted on both 'eligibility' and 'payability', i.e. on the basis of a client not only being entitled to receive a benefit, but also in actual receipt of the benefit/s or payment.

#### **Data integrity**

The numbers shown in the publication reflect the data currently stored in the Department's client database. Any inaccuracies existing in the publication may be attributed to data entry errors or various data conversions in the past. All due professional care is taken in correcting such errors, especially where they can be readily detected, by amending the client statistics as necessary. However, many errors are hidden within large aggregate numbers requiring extensive reconciliation and verification processes for detection. Such inconsistencies are actioned by business areas as they are detected.

#### **Conflict groupings**

For tables 5 and 6, reporting on veterans receiving Service Pension, conflict has been determined using SP entitlement code, which records the conflict from which the veteran has qualifying service. Veterans who have qualifying service from more than one conflict will only be counted in a single conflict, usually the earliest.

From September 2013, all other tables by conflict, including tables for war widows and orphans, now count pensioners under each conflict from which the veteran has one or more accepted disabilities. For example, a veteran who served in both East Timor and Afghanistan and has one or more accepted disabilities partially or wholly attributed to both of these conflicts will be included in each. Where a veteran has no accepted disabilities attributed to operational service or if conflict is unknown, he or she is counted only in the 'Non-operational Service' group. This revision of conflicts results in a more accurate indication of the number of veterans with disabilities attributed to each conflict. However, because a veteran can now be included in more than one conflict, individual conflicts can not be summed. The 'All Wars' figure is a net total, exclusive of any overlaps across conflicts. Net totals for other coflicts, such as Afghanistan and Iraq, can be provided on request.

Because of this change, tables by conflict are not directly comparable with those from reports prior to September 2013.

#### Tables with "state"

Prior to June 2009 tables with "state" were based on state of processing, not state of residence. ACT and the NT were included in the NSW and South Australian results respectively, with overseas residents included in the Tasmania figure. From June 2009 onwards residential address is used with ACT, NT and overseas reported separately.

#### **Feedback**

Any comments for improving both the content and layout of this publication can be directed to: stats@dva.gov.au

### Contents

Net Total Persons Receiving a Pension From The Department af Veterans' Affairs Trend Analysis

| Charts:   |   |          |   |
|-----------|---|----------|---|
| Chart 1   | Service Pensioners by State and by Age                        | Chart 3  | War Widow(er) Pensioners by State and by Age  |
| Chart 2   | Disability Pensioners by State and by Age                     | Chart 4  | Service, Disability and War Widow(er) Pensioners by State                                       |
|           |   |          |   |
| Tables:   |   |          |   |
| Table 01  | Service Pensioners by Classification                          | Table 15 | Widow(er)s Receiving Income Support Supplement by Rate and State                                |
| Table 02  | Disability Pensioners by Broad Rate Group                     | Table 16 | Orphans by Age and State  |
| Table 03  | Dependants of Deceased Veterans by Type                       | Table 17 | Orphans by Conflict and State   |
| Table 04  | ISS Recipients and Social Security Age Pensioners             | Table 18 | Disability Pensioners on Service Pension by Rate and State                                      |
| Table 05  | Veteran Service Pensioners by Conflict and State              | Table 19 | Disability Pensioners on Service Pension by Rate and Conflict                                   |
| Table 06  | Veteran Service Pensioners by Conflict and Age                | Table 20 | Disability Pensioners on Service Pension by Conflict, Rate Group and State                      |
| Table 07  | Income Support Beneficiaries by State, Classification and Age | Table 21 | Disability Pensioners on Service Pension by State, Age and Conflict                             |
| Table 08  | Service Pensioners by Rate, Rate Level and State              | Table 22 | Specific Disability Allowances by Item Number and State   |
| Table 09  | Disability Pensioners by Rate and State                       | Table 23 | Social Security Age Pensioners by Age Group and State   |
| Table 10  | Disability Pensioners by Rate and Conflict                    | Table 24 | Disability Pensioners Also Receiving Social Security Age Pension by                             |
| Table 11  | Disability Pensioners by Conflict, Rate Group and State       |          | Disability Pension Rate and State   |
| Table 12  | Disability Pensioners by Age and Conflict                     | Table 25 | Disability Pensioners also Receiving Social Security Age Pension by                             |
| Table 12A | Disability Pensioners by Sex, Age and Conflict                |          | Conflict, Disability Pension Rate Group and Age Group   |
| Table 12B | Disability Pensioners by State, Age and Conflict              | Table 26 | Defence Force Income Support Allowance by Type and State  |
| Table 13  | War Widow(er)s by Age and State                               | Table 27 | Defence Force Income Support Allowance by Type and Age Group                                    |
| Table 14  | War Widow(er)s by Conflict and State                          | Table 28 | Defence Force Income Support Allowance also Receiving Disability Pension, by Conflict and State |

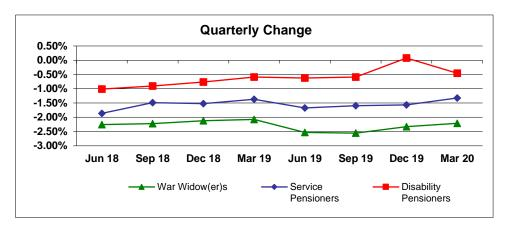
## Net Total Persons Receiving Income Support or a Compensation Pension From The Department of Veterans' Affairs - March 2020

| Veteran Service Pensioners                                       | 46,829  |
|--|---------|
| Partner/Widow(er) Service Pensioners                             | 43,047  |
| Total Service Pensioners   | 89,876  |
| Income Support Supplement recipients                             | 35,504  |
| Social Security Age Pensioners                                   | 3,293   |
| Commonwealth Seniors' Health Card holders                        | 3,972   |
| Disability Pensioners receiving Income Support <sup>(1)</sup>    | 35,743  |
| Disability Pensioners not receiving Income Support               | 46,814  |
| Total Disability Pensioners                                      | 82,557  |
| War Widow(er) Pensioners receiving Income Support <sup>(1)</sup> | 35,471  |
| War Widow(er) Pensioners not receiving Income Support            | 14,693  |
| Total War Widow(er) Pensioners                                   | 50,164  |
| Orphan Pensioners  | 136     |
| Net Total <sup>(2)</sup>   | 191,768 |

- (1) 'Income Support' includes Service Pension, Age Pension or Income Support Supplement.
- (2) Components do not add to total due to overlaps.

## **Trend Analysis**

|        | Servi   | ce     | Disabi | •      |          |         |
|--------|---------|--------|--------|--------|----------|---------|
|        | Pensio  | ners   | Pensio | ners   | War Wide | ow(er)s |
|        | Number  | Change | Number | Change | Number   | Change  |
| Mar 18 | 101,835 |        | 86,687 |        | 60,362   |         |
| Jun 18 | 99,939  | -1.86% | 85,811 | -1.01% | 59,001   | -2.25%  |
| Sep 18 | 98,453  | -1.49% | 85,034 | -0.91% | 57,690   | -2.22%  |
| Dec 18 | 96,957  | -1.52% | 84,385 | -0.76% | 56,468   | -2.12%  |
| Mar 19 | 95,627  | -1.37% | 83,887 | -0.59% | 55,297   | -2.07%  |
| Jun 19 | 94,029  | -1.67% | 83,363 | -0.62% | 53,899   | -2.53%  |
| Sep 19 | 92,529  | -1.60% | 82,871 | -0.59% | 52,522   | -2.55%  |
| Dec 19 | 91,081  | -1.56% | 82,935 | 0.08%  | 51,299   | -2.33%  |
| Mar 20 | 89,876  | -1.32% | 82,557 | -0.46% | 50,164   | -2.21%  |



# Service Pensioners

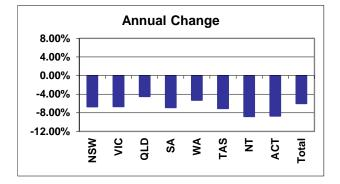
|       | Mar 19 | Mar 20 | Change |
|-------|--------|--------|--------|
| NSW   | 26,664 | 24,883 | -6.68% |
| VIC   | 18,195 | 16,987 | -6.64% |
| QLD   | 25,504 | 24,361 | -4.48% |
| SA    | 8,999  | 8,382  | -6.86% |
| WA    | 10,830 | 10,258 | -5.28% |
| TAS   | 3,162  | 2,938  | -7.08% |
| NT    | 353    | 322    | -8.78% |
| ACT   | 1,278  | 1,167  | -8.69% |
| Total | 95,627 | 89,876 | -6.01% |

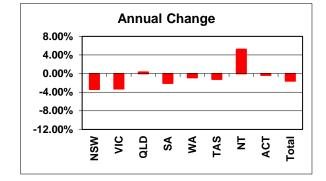
| Disabil | ity Pension | ners |
|---------|-------------|------|
| Mar 19  | Mar 20      | Cha  |

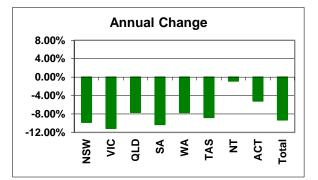
|       | Mar 19 | Mar 20 | Change |
|-------|--------|--------|--------|
| NSW   | 21,427 | 20,704 | -3.37% |
| VIC   | 13,760 | 13,309 | -3.28% |
| QLD   | 27,573 | 27,663 | 0.33%  |
| SA    | 5,959  | 5,834  | -2.10% |
| WA    | 8,520  | 8,444  | -0.89% |
| TAS   | 2,639  | 2,607  | -1.21% |
| NT    | 633    | 666    | 5.21%  |
| ACT   | 2,587  | 2,578  | -0.35% |
| Total | 83.887 | 82.557 | -1.59% |

# War Widow(er)s

|       | Mar 19 | Mar 20 | Change  |
|-------|--------|--------|---------|
| NSW   | 19,060 | 17,195 | -9.78%  |
| VIC   | 12,100 | 10,754 | -11.12% |
| QLD   | 12,707 | 11,737 | -7.63%  |
| SA    | 4,273  | 3,834  | -10.27% |
| WA    | 4,267  | 3,939  | -7.69%  |
| TAS   | 1,588  | 1,449  | -8.75%  |
| NT    | 121    | 120    | -0.83%  |
| ACT   | 889    | 843    | -5.17%  |
| Total | 55,297 | 50,164 | -9.28%  |

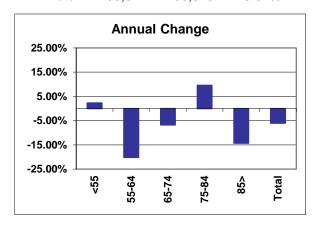




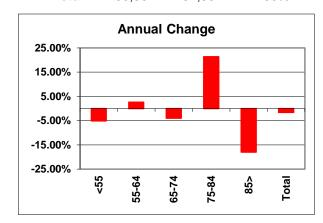


## **Trend Analysis (Continuation)**

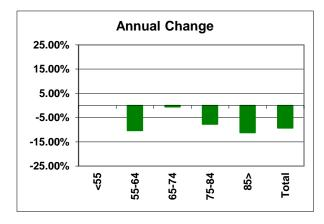
|       | Service Pensioners |        |         |  |  |  |
|-------|--------------------|--------|---------|--|--|--|
|       | Mar 19             | Mar 20 | Change  |  |  |  |
| <55   | 1,644              | 1,682  | 2.31%   |  |  |  |
| 55-64 | 5,616              | 4,485  | -20.14% |  |  |  |
| 65-74 | 46,836             | 43,656 | -6.79%  |  |  |  |
| 75-84 | 18,668             | 20,450 | 9.55%   |  |  |  |
| 85>   | 22,863             | 19,603 | -14.26% |  |  |  |
| Total | 95.627             | 89.876 | -6.01%  |  |  |  |



|       | Disability Pensioners |        |         |  |  |
|-------|-----------------------|--------|---------|--|--|
|       | Mar 19                | Mar 20 | Change  |  |  |
| <55   | 10,736                | 10,185 | -5.13%  |  |  |
| 55-64 | 16,031                | 16,446 | 2.59%   |  |  |
| 65-74 | 36,662                | 35,195 | -4.00%  |  |  |
| 75-84 | 10,032                | 12,179 | 21.40%  |  |  |
| 85>   | 10,426                | 8,552  | -17.97% |  |  |
| Total | 83,887                | 82,557 | -1.59%  |  |  |



|       | War    | War Widow(er)s |         |  |  |  |
|-------|--------|----------------|---------|--|--|--|
|       | Mar 19 | Mar 20         | Change  |  |  |  |
| <55   | 372    | 372            | 0.00%   |  |  |  |
| 55-64 | 1,543  | 1,384          | -10.30% |  |  |  |
| 65-74 | 6,215  | 6,179          | -0.58%  |  |  |  |
| 75-84 | 9,548  | 8,815          | -7.68%  |  |  |  |
| 85>   | 37,619 | 33,414         | -11.18% |  |  |  |
| Total | 55,297 | 50,164         | -9.28%  |  |  |  |



|                      | Veteran Service Pensioners |        | Disability Pensioners |        | ners   |         |
|----------------------|----------------------------|--------|-----------------------|--------|--------|---------|
|                      | Mar 19                     | Mar 20 | Change                | Mar 19 | Mar 20 | Change  |
| 1. WWII              | 5,522                      | 3,964  | -28.21%               | 7,819  | 5,736  | -26.64% |
| 2. Korea/Malaya/FESR | 4,839                      | 4,427  | -8.51%                | 7,922  | 7,422  | -6.31%  |
| 3. Vietnam           | 29,444                     | 28,800 | -2.19%                | 33,015 | 32,281 | -2.22%  |
| 4. Gulf War          | 107                        | 115    | 7.48%                 | 769    | 781    | 1.56%   |
| 5. East Timor        | 653                        | 731    | 11.94%                | 3,865  | 4,190  | 8.41%   |
| 6. Other Post 1972   | 722                        | 847    | 17.31%                | 2,150  | 2,385  | 10.93%  |
| 7. Defence/P'keeping |                            |        |                       | 33,138 | 34,459 | 3.99%   |
| 8. Comm' & Allied    | 8,378                      | 7,868  | -6.09%                |        |        |         |

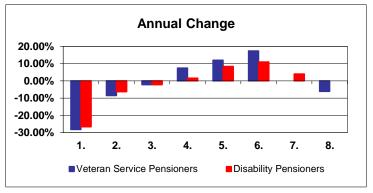


Chart 1: Service Pensioners by State and by Age - March 2020

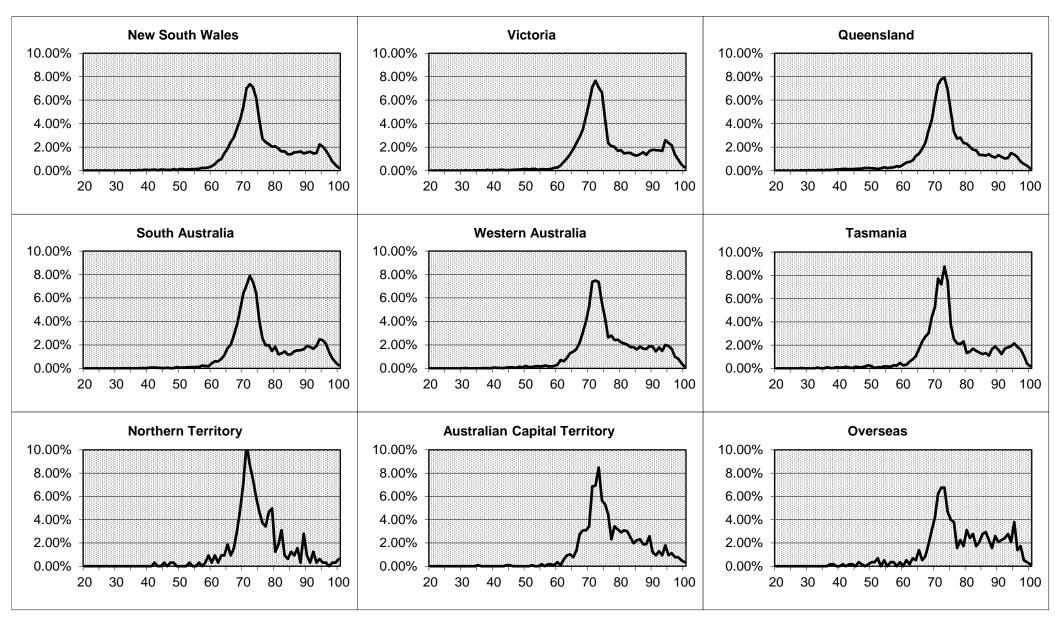


Chart 2: Disability Pensioners by State and by Age - March 2020

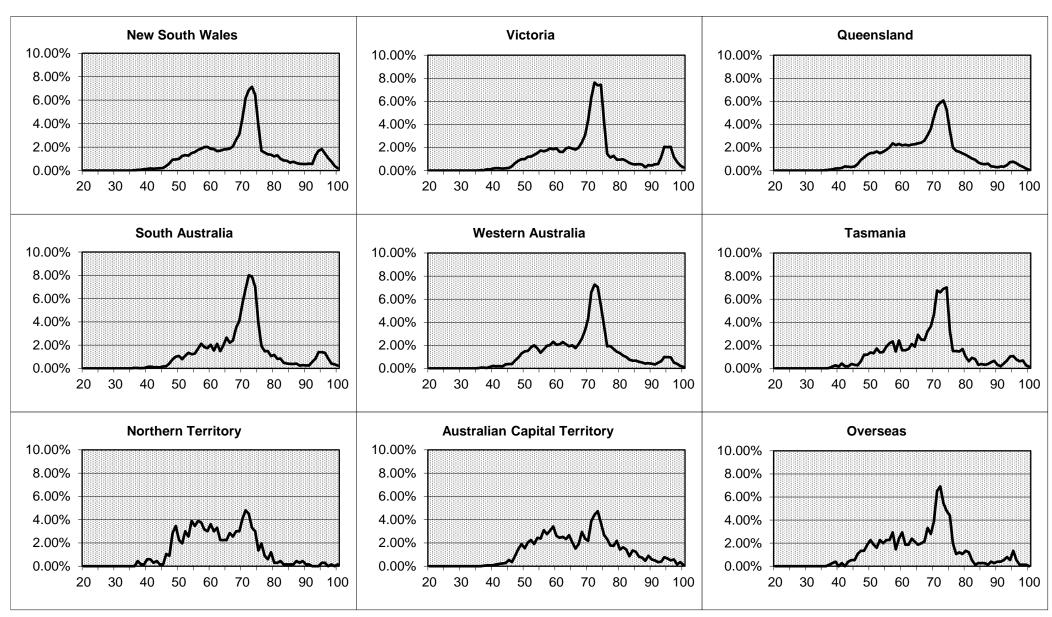


Chart 3: War Widow(er) Pensioners by State and by Age - March 2020

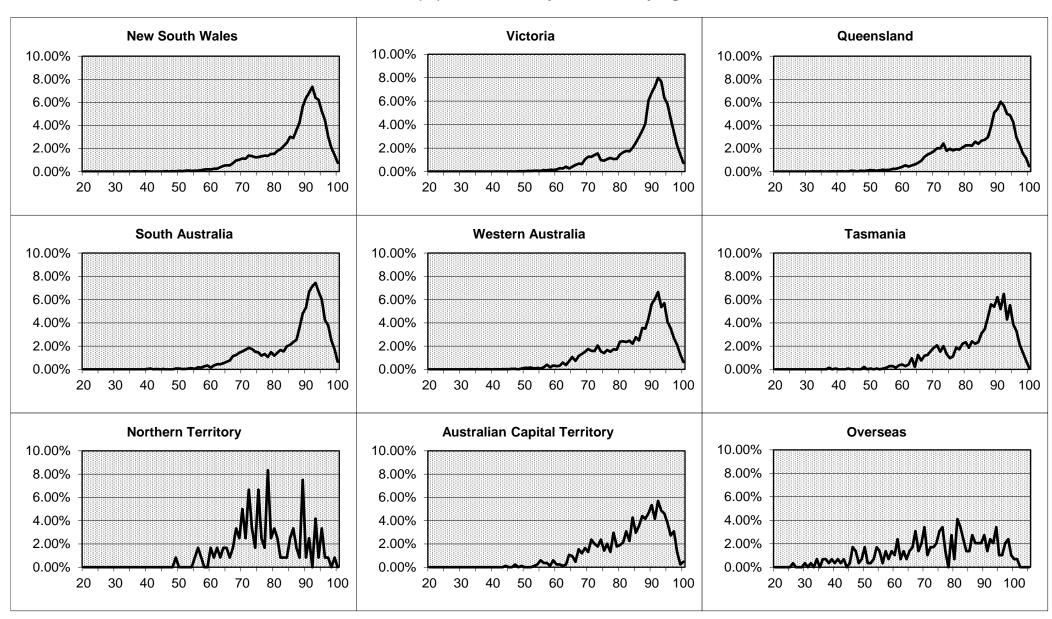


Chart 4: Service, Disability and War Widow(er) Pensioners by State - March 2020

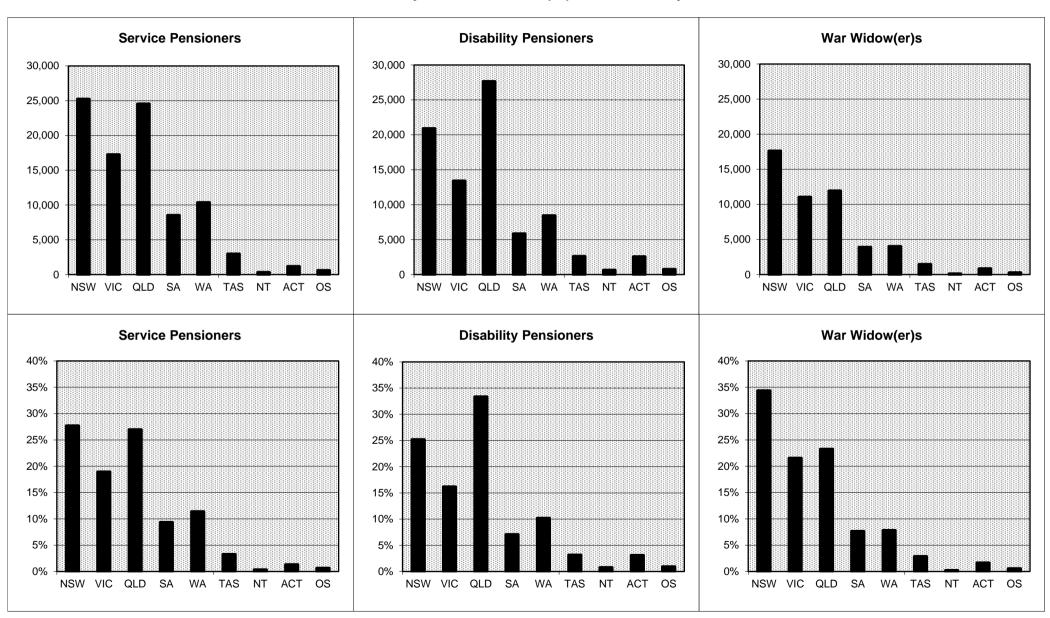


Table 01: Service Pensioners by Classification - Yearly and Quarterly Time Series

|                            |         | Permanently   |              |                       | Partners/  | Total Service |
|----------------------------|---------|---------------|--------------|-----------------------|------------|---------------|
|                            | Old Age | Incapacitated | Tuberculosis | <b>Total Veterans</b> | Widow(er)s | Pensioners    |
| As at the end of June 2009 | 83,838  | 18,180        | 35           | 102,053               | 88,972     | 191,025       |
| 2010                       | 79,521  | 15,812        | 30           | 95,363                | 83,879     | 179,242       |
| 2011                       | 75,663  | 12,964        | 25           | 88,652                | 78,716     | 167,368       |
| 2012                       | 72,482  | 9,726         | 21           | 82,229                | 73,827     | 156,056       |
| 2013                       | 69,719  | 6,790         | 14           | 76,523                | 69,174     | 145,697       |
| 2014                       | 67,010  | 4,246         | 10           | 71,266                | 64,902     | 136,168       |
| 2015                       | 63,284  | 2,724         | 8            | 66,016                | 60,631     | 126,647       |
| 2016                       | 59,603  | 1,896         | 5            | 61,504                | 56,670     | 118,174       |
| 2017                       | 54,189  | 1,449         | 3            | 55,641                | 51,329     | 106,970       |
| 2018                       | 50,633  | 1,376         | 2            | 52,011                | 47,928     | 99,939        |
| 2019                       | 47,680  | 1,277         | 1            | 48,958                | 45,071     | 94,029        |
| September 2016             | 58,491  | 1,757         | 4            | 60,252                | 55,665     | 115,917       |
| December 2016              | 55,795  | 1,622         | 4            | 57,421                | 53,129     | 110,550       |
| March 2017                 | 55,136  | 1,518         | 4            | 56,658                | 52,286     | 108,94        |
| June 2017                  | 54,189  | 1,449         | 3            | 55,641                | 51,329     | 106,97        |
| September 2017             | 53,146  | 1,462         | 3            | 54,611                | 50,399     | 105,010       |
| December 2017              | 52,222  | 1,487         | 3            | 53,712                | 49,541     | 103,25        |
| March 2018                 | 51,555  | 1,424         | 2            | 52,981                | 48,854     | 101,83        |
| June 2018                  | 50,633  | 1,376         | 2            | 52,011                | 47,928     | 99,939        |
| September 2018             | 49,843  | 1,342         | 2            | 51,187                | 47,266     | 98,45         |
| December 2018              | 48,833  | 1,592         | 2            | 50,427                | 46,530     | 96,95         |
| March 2019                 | 48,440  | 1,296         | 1            | 49,737                | 45,890     | 95,62         |
| June 2019                  | 47,680  | 1,277         | 1            | 48,958                | 45,071     | 94,02         |
| September 2019             | 46,872  | 1,303         | 1            | 48,176                | 44,353     | 92,52         |
| December 2019              | 46,095  | 1,326         | 0            | 47,421                | 43,660     | 91,08         |
| March 2020                 | 45,509  | 1,320         | 0            | 46,829                | 43,047     | 89,87         |

Table 02: Disability Pensioners by Broad Rate Group - Yearly and Quarterly Time Series

|                            |              |                   |        | 100% General | 10-95% General |         |
|----------------------------|--------------|-------------------|--------|--------------|----------------|---------|
|                            | Special Rate | Intermediate Rate | EDA    | Rate         | Rate           | Total   |
| As at the end of June 2009 | 29,537       | 842               | 12,137 | 17,298       | 68,332         | 128,146 |
| 2010                       | 29,478       | 825               | 11,315 | 16,170       | 64,567         | 122,355 |
| 2011                       | 29,315       | 796               | 10,219 | 15,096       | 61,072         | 116,498 |
| 2012                       | 29,107       | 773               | 9,167  | 13,829       | 57,768         | 110,644 |
| 2013                       | 28,968       | 771               | 8,211  | 12,964       | 54,791         | 105,705 |
| 2014                       | 28,803       | 768               | 7,302  | 12,223       | 51,963         | 101,059 |
| 2015                       | 28,452       | 741               | 6,365  | 11,545       | 49,390         | 96,493  |
| 2016                       | 28,055       | 733               | 5,556  | 10,835       | 47,195         | 92,374  |
| 2017                       | 27,794       | 739               | 4,903  | 10,378       | 45,160         | 88,974  |
| 2018                       | 27,564       | 730               | 4,468  | 10,014       | 43,035         | 85,811  |
| 2019                       | 27,495       | 715               | 4,176  | 9,770        | 41,207         | 83,363  |
| September 2016             | 28,011       | 725               | 5,345  | 10,672       | 46,581         | 91,334  |
| December 2016              | 27,917       | 730               | 5,202  | 10,576       | 46,039         | 90,464  |
| March 2017                 | 27,861       | 737               | 5,073  | 10,481       | 45,645         | 89,797  |
| June 2017                  | 27,794       | 739               | 4,903  | 10,378       | 45,160         | 88,974  |
| September 2017             | 27,709       | 737               | 4,740  | 10,282       | 44,537         | 88,005  |
| December 2017              | 27,670       | 743               | 4,630  | 10,222       | 43,973         | 87,238  |
| March 2018                 | 27,638       | 742               | 4,550  | 10,170       | 43,587         | 86,687  |
| June 2018                  | 27,564       | 730               | 4,468  | 10,014       | 43,035         | 85,811  |
| September 2018             | 27,524       | 720               | 4,354  | 9,877        | 42,559         | 85,034  |
| December 2018              | 27,499       | 720               | 4,289  | 9,830        | 42,047         | 84,385  |
| March 2019                 | 27,493       | 715               | 4,242  | 9,790        | 41,647         | 83,887  |
| June 2019                  | 27,495       | 715               | 4,176  | 9,770        | 41,207         | 83,363  |
| September 2019             | 27,491       | 714               | 4,127  | 9,728        | 40,811         | 82,871  |
| December 2019              | 27,528       | 709               | 4,084  | 9,714        | 40,900         | 82,935  |
| March 2020                 | 27,474       | 712               | 4,021  | 9,739        | 40,611         | 82,557  |

Table 03: Dependants of Deceased Veterans by Pension Type - Yearly and Quarterly Time Series

|                            | war widow(er)s | Orphans | l otal  |
|----------------------------|----------------|---------|---------|
| As at the end of June 2009 | 104,760        | 201     | 104,961 |
| 2010                       | 101,090        | 190     | 101,280 |
| 2011                       | 96,761         | 187     | 96,948  |
| 2012                       | 91,925         | 179     | 92,104  |
| 2013                       | 86,865         | 171     | 87,036  |
| 2014                       | 81,531         | 177     | 81,708  |
| 2015                       | 75,536         | 173     | 75,709  |
| 2016                       | 69,960         | 150     | 70,110  |
| 2017                       | 64,500         | 157     | 64,657  |
| 2018                       | 59,001         | 155     | 59,156  |
| 2019                       | 53,899         | 148     | 54,047  |
| September 2016             | 68,361         | 149     | 68,510  |
| December 2016              | 66,876         | 158     | 67,034  |
| March 2017                 | 65,769         | 159     | 65,928  |
| June 2017                  | 64,500         | 157     | 64,657  |
| September 2017             | 62,729         | 155     | 62,884  |
| December 2017              | 61,449         | 158     | 61,607  |
| March 2018                 | 60,362         | 152     | 60,514  |
| June 2018                  | 59,001         | 155     | 59,156  |
| September 2018             | 57,690         | 156     | 57,846  |
| December 2018              | 56,468         | 155     | 56,623  |
| March 2019                 | 55,297         | 143     | 55,440  |
| June 2019                  | 53,899         | 148     | 54,047  |
| September 2019             | 52,522         | 158     | 52,680  |
| December 2019              | 51,299         | 148     | 51,447  |
| March 2020                 | 50,164         | 136     | 50,300  |

Table 04: ISS Recipients
Yearly and Quarterly Time Series

|                            | Income Support |
|----------------------------|----------------|
|                            | Supplement     |
| As at the end of June 2009 | 80,521         |
| 2010                       | 77,584         |
| 2011                       | 73,970         |
| 2012                       | 69,989         |
| 2013                       | 65,730         |
| 2014                       | 61,463         |
| 2015                       | 56,725         |
| 2016                       | 52,292         |
| 2017                       | 47,036         |
| 2018                       | 42,464         |
| 2019                       | 38,403         |
|                            |                |
| September 2016             | 50,962         |
| December 2016              | 49,094         |
| March 2017                 | 48,108         |
| June 2017                  | 47,036         |
| September 2017             | 45,594         |
| December 2017              | 44,524         |
| March 2018                 | 43,617         |
| June 2018                  | 42,464         |
| September 2018             | 41,386         |
| December 2018              | 40,431         |
| March 2019                 | 39,502         |
| June 2019                  | 38,403         |
| September 2019             | 37,290         |
| December 2019              | 36,350         |
| March 2020                 | 35,504         |

Table 04A: Social Security Age Pensioners Yearly and Quarterly Time Series

|                            | Social Security Age |
|----------------------------|---------------------|
|                            | Pension             |
| As at the end of June 2009 | 5,572               |
| 2010                       | 5,167               |
| 2011                       | 4,779               |
| 2012                       | 4,412               |
| 2013                       | 4,121               |
| 2014                       | 3,833               |
| 2015                       | 3,658               |
| 2016                       | 3,538               |
| 2017                       | 3,380               |
| 2018                       | 3,225               |
| 2019                       | 3,338               |
|                            |                     |
| September 2016             | 3,524               |
| December 2016              | 3,405               |
| March 2017                 | 3,411               |
| June 2017                  | 3,380               |
| September 2017             | 3,325               |
| December 2017              | 3,300               |
| March 2018                 | 3,269               |
| June 2018                  | 3,225               |
| September 2018             | 3,244               |
| December 2018              | 3,277               |
| March 2019                 | 3,314               |
| June 2019                  | 3,338               |
| September 2019             | 3,312               |
| December 2019              | 3,317               |
| March 2020                 | 3,293               |

Table 05: Veteran Service Pensioners by Conflict and State - March 2020

|                            | NSW    | VIC   | QLD    | SA    | WA    | TAS   | NT  | ACT | O'seas | Total  |
|----------------------------|--------|-------|--------|-------|-------|-------|-----|-----|--------|--------|
| Second World War           | 1,215  | 928   | 787    | 367   | 354   | 173   | 5   | 32  | 9      | 3,870  |
| Korea and Malayan Forces   | 764    | 378   | 697    | 146   | 227   | 91    | 9   | 27  | 6      | 2,345  |
| Far East Strategic Reserve | 614    | 281   | 617    | 182   | 249   | 59    | 20  | 54  | 6      | 2,082  |
| Vietnam                    | 7,091  | 4,710 | 9,212  | 2,696 | 3,343 | 1,059 | 137 | 386 | 166    | 28,800 |
| British Commonwealth       | 486    | 337   | 423    | 285   | 392   | 44    | 8   | 16  | 55     | 2,046  |
| Allied Veterans            | 2,591  | 1,822 | 454    | 358   | 396   | 7     | 9   | 58  | 49     | 5,744  |
| British Commonwealth &     |        |       |        |       |       |       |     |     |        |        |
| Allied Mariners            | 28     | 11    | 12     | 11    | 8     | 5     | 0   | 0   | 3      | 78     |
| Australian Mariners        | 36     | 13    | 22     | 9     | 8     | 4     | 0   | 1   | 1      | 94     |
| Gulf War                   | 38     | 15    | 38     | 5     | 13    | 3     | 0   | 3   | 0      | 115    |
| East Timor                 | 149    | 88    | 385    | 27    | 39    | 29    | 4   | 4   | 6      | 731    |
| Other Post 1972 Conflicts  | 195    | 102   | 363    | 51    | 74    | 38    | 3   | 12  | 9      | 847    |
| Unknown                    | 7      | 7     | 22     | 14    | 23    | 2     | 1   | 0   | 1      | 77     |
| All Wars and Conflicts     | 13,214 | 8,692 | 13,032 | 4,151 | 5,126 | 1,514 | 196 | 593 | 311    | 46,829 |

Table 06: Veteran Service Pensioners by Conflict and Age Group - March 2020

|                            | Under 55 | 55 to 59 | 60 to 64 | 65 to 69 | /0 to /4 | /5 to /9 | 80 to 84 | 85 to 89 | 90 or over | l otal | Ave Age |
|----------------------------|----------|----------|----------|----------|----------|----------|----------|----------|------------|--------|---------|
| Second World War           | 0        | 0        | 0        | 0        | 0        | 0        | 0        | 0        | 3,870      | 3,870  | 95.9    |
| Korea and Malayan Forces   | 0        | 0        | 0        | 0        | 41       | 145      | 447      | 1,180    | 532        | 2,345  | 86.3    |
| Far East Strategic Reserve | 0        | 0        | 0        | 0        | 252      | 607      | 877      | 283      | 63         | 2,082  | 80.3    |
| Vietnam                    | 0        | 0        | 46       | 2,697    | 17,798   | 5,570    | 1,926    | 596      | 167        | 28,800 | 73.7    |
| British Commonwealth       | 0        | 0        | 0        | 8        | 107      | 170      | 228      | 495      | 1,038      | 2,046  | 88.8    |
| Allied Veterans            | 0        | 0        | 141      | 1,583    | 1,856    | 1,153    | 490      | 230      | 291        | 5,744  | 73.9    |
| British Commonwealth &     |          |          |          |          |          |          |          |          |            |        |         |
| Allied Mariners            | 0        | 0        | 0        | 0        | 0        | 0        | 0        | 0        | 78         | 78     | 93.6    |
| Australian Mariners        | 0        | 0        | 0        | 0        | 3        | 1        | 0        | 2        | 88         | 94     | 92.8    |
| Gulf War                   | 36       | 22       | 31       | 21       | 5        | 0        | 0        | 0        | 0          | 115    | 58.7    |
| East Timor                 | 379      | 95       | 115      | 104      | 37       | 1        | 0        | 0        | 0          | 731    | 54.3    |
| Other Post 1972 Conflicts  | 291      | 94       | 223      | 177      | 51       | 9        | 2        | 0        | 0          | 847    | 58.0    |
| Unknown                    | 20       | 14       | 28       | 4        | 2        | 0        | 1        | 7        | 1          | 77     | 61.1    |
| All Wars and Conflicts     | 726      | 225      | 584      | 4,594    | 20,152   | 7,656    | 3,971    | 2,793    | 6,128      | 46,829 | 76.5    |

Table 07: Income Support Beneficiaries by State, Benefit Entitlement and Age Group - March 2020

#### Total

|                                | Under 55 | 55 to 59 | 60 to 64 | 65 to 69 | 70 to 74 | 75 to 79 | 80 to 84 | 85 to 89 | 90 or over | Total   | Ave Age |
|--------------------------------|----------|----------|----------|----------|----------|----------|----------|----------|------------|---------|---------|
| Old Age                        | 0        | 0        | 346      | 4,463    | 20,152   | 7,656    | 3,971    | 2,793    | 6,128      | 45,509  | 77.2    |
| Permanently Incapacitated      |          |          |          |          |          |          |          |          |            |         |         |
| Under Pension Age              | 726      | 225      | 238      | 131      | 0        | 0        | 0        | 0        | 0          | 1,320   | 53.0    |
| Tuberculosis                   | 0        | 0        | 0        | 0        | 0        | 0        | 0        | 0        | 0          | 0       |         |
| Total Veterans                 | 726      | 225      | 584      | 4,594    | 20,152   | 7,656    | 3,971    | 2,793    | 6,128      | 46,829  | 76.5    |
| Female Veterans                |          |          |          |          |          |          |          |          |            |         |         |
| (Included Above)               | 29       | 13       | 17       | 21       | 28       | 32       | 9        | 13       | 112        | 274     | 79.5    |
| Partners/Widows                | 956      | 727      | 2,949    | 8,216    | 10,694   | 5,067    | 3,756    | 3,806    | 6,876      | 43,047  | 75.8    |
| Total Service Pensioners       | 1,682    | 952      | 3,533    | 12,810   | 30,846   | 12,723   | 7,727    | 6,599    | 13,004     | 89,876  | 76.2    |
| Income Support Supplement      | 125      | 187      | 478      | 1,378    | 2,520    | 2,654    | 3,719    | 6,752    | 17,691     | 35,504  | 86.7    |
| Social Security Age Pensioners | 0        | 0        | 0        | 867      | 930      | 366      | 263      | 188      | 679        | 3,293   | 77.4    |
| Commonwealth Seniors Health    |          |          |          |          |          |          |          |          |            |         |         |
| Card holders                   | 0        | 0        | 17       | 378      | 1,237    | 565      | 341      | 405      | 1,029      | 3,972   | 80.4    |
| Net Total Income Support       | 1,807    | 1,139    | 4,028    | 15,433   | 35,533   | 16,308   | 12,050   | 13,944   | 32,403     | 132,645 | 79.1    |

#### **New South Wales**

|                                | Under 55 | 55 to 59 | 60 to 64 | 65 to 69 | 70 to 74 | 75 to 79 | 80 to 84 | 85 to 89 | 90 or over | Total  | Ave Age |
|--------------------------------|----------|----------|----------|----------|----------|----------|----------|----------|------------|--------|---------|
| Old Age                        | 0        | 0        | 94       | 1,366    | 5,399    | 2,070    | 1,124    | 846      | 1,972      | 12,871 | 77.6    |
| Permanently Incapacitated      |          |          |          |          |          |          |          |          |            |        |         |
| Under Pension Age              | 142      | 54       | 82       | 65       | 0        | 0        | 0        | 0        | 0          | 343    | 55.3    |
| Tuberculosis                   | 0        | 0        | 0        | 0        | 0        | 0        | 0        | 0        | 0          | 0      |         |
| Total Veterans                 | 142      | 54       | 176      | 1,431    | 5,399    | 2,070    | 1,124    | 846      | 1,972      | 13,214 | 77.0    |
| Female Veterans                |          |          |          |          |          |          |          |          |            |        |         |
| (Included Above)               | 7        | 2        | 3        | 7        | 12       | 7        | 5        | 5        | 14         | 62     | 75.8    |
| Partners/Widows                | 237      | 199      | 873      | 2,335    | 2,839    | 1,344    | 1,013    | 1,045    | 1,784      | 11,669 | 75.6    |
| Total Service Pensioners       | 379      | 253      | 1,049    | 3,766    | 8,238    | 3,414    | 2,137    | 1,891    | 3,756      | 24,883 | 76.4    |
| Income Support Supplement      | 30       | 46       | 137      | 375      | 696      | 815      | 1,215    | 2,431    | 6,286      | 12,031 | 87.4    |
| Social Security Age Pensioners | 0        | 0        | 0        | 151      | 197      | 77       | 78       | 55       | 213        | 771    | 79.6    |
| Commonwealth Seniors Health    |          |          |          |          |          |          |          |          |            |        |         |
| Card holders                   | 0        | 0        | 4        | 108      | 360      | 164      | 107      | 121      | 327        | 1,191  | 80.7    |
| Net Total Income Support       | 409      | 299      | 1,190    | 4,400    | 9,491    | 4,470    | 3,537    | 4,498    | 10,582     | 38,876 | 80.0    |

Table 07: Income Support Beneficiaries by State, Benefit Entitlement and Age Group - March 2020

#### Victoria

|                                | Under 55 | 55 to 59 | 60 to 64 | 65 to 69 | 70 to 74 | 75 to 79 | 80 to 84 | 85 to 89 | 90 or over | Total  | Ave Age |
|--------------------------------|----------|----------|----------|----------|----------|----------|----------|----------|------------|--------|---------|
| Old Age                        | 0        | 0        | 82       | 930      | 3,819    | 1,294    | 621      | 447      | 1,342      | 8,535  | 77.3    |
| Permanently Incapacitated      |          |          |          |          |          |          |          |          |            |        |         |
| Under Pension Age              | 90       | 27       | 23       | 17       | 0        | 0        | 0        | 0        | 0          | 157    | 53.3    |
| Tuberculosis                   | 0        | 0        | 0        | 0        | 0        | 0        | 0        | 0        | 0          | 0      |         |
| Total Veterans                 | 90       | 27       | 105      | 947      | 3,819    | 1,294    | 621      | 447      | 1,342      | 8,692  | 76.9    |
| Female Veterans                |          |          |          |          |          |          |          |          |            |        |         |
| (Included Above)               | 3        | 1        | 1        | 4        | 6        | 3        | 2        | 1        | 20         | 41     | 82.5    |
| Partners/Widows                | 135      | 92       | 557      | 1,631    | 2,004    | 828      | 661      | 784      | 1,603      | 8,295  | 76.6    |
| Total Service Pensioners       | 225      | 119      | 662      | 2,578    | 5,823    | 2,122    | 1,282    | 1,231    | 2,945      | 16,987 | 76.8    |
| Income Support Supplement      | 12       | 26       | 76       | 215      | 439      | 388      | 658      | 1,458    | 4,148      | 7,420  | 88.0    |
| Social Security Age Pensioners | 0        | 0        | 0        | 99       | 106      | 38       | 44       | 43       | 172        | 502    | 81.0    |
| Commonwealth Seniors Health    |          |          |          |          |          |          |          |          |            |        |         |
| Card holders                   | 0        | 0        | 5        | 84       | 246      | 99       | 48       | 80       | 257        | 819    | 81.2    |
| Net Total Income Support       | 237      | 145      | 743      | 2,976    | 6,614    | 2,647    | 2,032    | 2,812    | 7,522      | 25,728 | 80.2    |

#### Queensland

|                                | Under 55 | 55 to 59 | 60 to 64 | 65 to 69 | 70 to 74 | 75 to 79 | 80 to 84 | 85 to 89 | 90 or over | Total  | Ave Age |
|--------------------------------|----------|----------|----------|----------|----------|----------|----------|----------|------------|--------|---------|
| Old Age                        | 0        | 0        | 99       | 1,088    | 5,657    | 2,367    | 1,285    | 735      | 1,240      | 12,471 | 76.7    |
| Permanently Incapacitated      |          |          |          |          |          |          |          |          |            |        |         |
| Under Pension Age              | 345      | 105      | 85       | 26       | 0        | 0        | 0        | 0        | 0          | 561    | 51.7    |
| Tuberculosis                   | 0        | 0        | 0        | 0        | 0        | 0        | 0        | 0        | 0          | 0      |         |
| Total Veterans                 | 345      | 105      | 184      | 1,114    | 5,657    | 2,367    | 1,285    | 735      | 1,240      | 13,032 | 75.6    |
| Female Veterans                |          |          |          |          |          |          |          |          |            |        |         |
| (Included Above)               | 12       | 8        | 8        | 6        | 5        | 8        | 2        | 5        | 14         | 68     | 71.5    |
| Partners/Widows                | 382      | 247      | 801      | 2,159    | 3,061    | 1,578    | 947      | 801      | 1,353      | 11,329 | 74.3    |
| Total Service Pensioners       | 727      | 352      | 985      | 3,273    | 8,718    | 3,945    | 2,232    | 1,536    | 2,593      | 24,361 | 75.0    |
| Income Support Supplement      | 53       | 56       | 144      | 442      | 807      | 876      | 1,079    | 1,589    | 3,722      | 8,768  | 85.0    |
| Social Security Age Pensioners | 0        | 0        | 0        | 409      | 415      | 160      | 86       | 44       | 148        | 1,262  | 74.8    |
| Commonwealth Seniors Health    |          |          |          |          |          |          |          |          |            |        |         |
| Card holders                   | 0        | 0        | 3        | 99       | 312      | 155      | 83       | 83       | 135        | 870    | 78.1    |
| Net Total Income Support       | 780      | 408      | 1,132    | 4,223    | 10,252   | 5,136    | 3,480    | 3,252    | 6,598      | 35,261 | 77.6    |

Table 07: Income Support Beneficiaries by State, Benefit Entitlement and Age Group - March 2020

#### **South Australia**

|                                | Under 55 | 55 to 59 | 60 to 64 | 65 to 69 | 70 to 74 | 75 to 79 | 80 to 84 | 85 to 89 | 90 or over | Total  | Ave Age |
|--------------------------------|----------|----------|----------|----------|----------|----------|----------|----------|------------|--------|---------|
| Old Age                        | 0        | 0        | 20       | 459      | 1,932    | 608      | 239      | 219      | 611        | 4,088  | 77.0    |
| Permanently Incapacitated      |          |          |          |          |          |          |          |          |            |        |         |
| Under Pension Age              | 36       | 10       | 10       | 7        | 0        | 0        | 0        | 0        | 0          | 63     | 52.5    |
| Tuberculosis                   | 0        | 0        | 0        | 0        | 0        | 0        | 0        | 0        | 0          | 0      |         |
| Total Veterans                 | 36       | 10       | 30       | 466      | 1,932    | 608      | 239      | 219      | 611        | 4,151  | 76.7    |
| Female Veterans                |          |          |          |          |          |          |          |          |            |        |         |
| (Included Above)               | 1        | 2        | 2        | 2        | 1        | 2        | 0        | 0        | 12         | 22     | 82.3    |
| Partners/Widows                | 53       | 63       | 269      | 826      | 1,014    | 400      | 344      | 399      | 863        | 4,231  | 77.0    |
| Total Service Pensioners       | 89       | 73       | 299      | 1,292    | 2,946    | 1,008    | 583      | 618      | 1,474      | 8,382  | 76.8    |
| Income Support Supplement      | 8        | 19       | 47       | 124      | 207      | 191      | 240      | 446      | 1,620      | 2,902  | 87.3    |
| Social Security Age Pensioners | 0        | 0        | 0        | 76       | 65       | 27       | 14       | 17       | 61         | 260    | 77.9    |
| Commonwealth Seniors Health    |          |          |          |          |          |          |          |          |            |        |         |
| Card holders                   | 0        | 0        | 0        | 25       | 87       | 38       | 16       | 31       | 90         | 287    | 81.6    |
| Net Total Income Support       | 97       | 92       | 346      | 1,517    | 3,305    | 1,264    | 853      | 1,112    | 3,245      | 11,831 | 79.5    |

#### Western Australia

|                                | Under 55 | 55 to 59 | 60 to 64 | 65 to 69 | 70 to 74 | 75 to 79 | 80 to 84 | 85 to 89 | 90 or over | Total  | Ave Age |
|--------------------------------|----------|----------|----------|----------|----------|----------|----------|----------|------------|--------|---------|
| Old Age                        | 0        | 0        | 34       | 399      | 2,211    | 885      | 483      | 377      | 621        | 5,010  | 77.4    |
| Permanently Incapacitated      |          |          |          |          |          |          |          |          |            |        |         |
| Under Pension Age              | 65       | 18       | 23       | 10       | 0        | 0        | 0        | 0        | 0          | 116    | 53.8    |
| Tuberculosis                   | 0        | 0        | 0        | 0        | 0        | 0        | 0        | 0        | 0          | 0      |         |
| Total Veterans                 | 65       | 18       | 57       | 409      | 2,211    | 885      | 483      | 377      | 621        | 5,126  | 76.8    |
| Female Veterans                |          |          |          |          |          |          |          |          |            |        |         |
| (Included Above)               | 2        | 0        | 0        | 2        | 4        | 4        | 0        | 1        | 21         | 34     | 86.7    |
| Partners/Widows                | 105      | 81       | 336      | 862      | 1,182    | 609      | 543      | 516      | 898        | 5,132  | 76.7    |
| Total Service Pensioners       | 170      | 99       | 393      | 1,271    | 3,393    | 1,494    | 1,026    | 893      | 1,519      | 10,258 | 76.8    |
| Income Support Supplement      | 16       | 24       | 42       | 143      | 238      | 248      | 340      | 490      | 1,278      | 2,819  | 85.5    |
| Social Security Age Pensioners | 0        | 0        | 0        | 82       | 95       | 48       | 27       | 19       | 65         | 336    | 77.5    |
| Commonwealth Seniors Health    |          |          |          |          |          |          |          |          |            |        |         |
| Card holders                   | 0        | 0        | 3        | 43       | 153      | 66       | 56       | 64       | 188        | 573    | 82.1    |
| Net Total Income Support       | 186      | 123      | 438      | 1,539    | 3,879    | 1,856    | 1,449    | 1,466    | 3,050      | 13,986 | 78.8    |

Table 07: Income Support Beneficiaries by State, Benefit Entitlement and Age Group - March 2020

#### Tasmania

|                                | Under 55 | 55 to 59 | 60 to 64 | 65 to 69 | 70 to 74 | 75 to 79 | 80 to 84 | 85 to 89 | 90 or over | Total | Ave Age |
|--------------------------------|----------|----------|----------|----------|----------|----------|----------|----------|------------|-------|---------|
| Old Age                        | 0        | 0        | 11       | 138      | 697      | 221      | 94       | 81       | 221        | 1,463 | 77.4    |
| Permanently Incapacitated      |          |          |          |          |          |          |          |          |            |       |         |
| Under Pension Age              | 34       | 9        | 4        | 4        | 0        | 0        | 0        | 0        | 0          | 51    | 50.7    |
| Tuberculosis                   | 0        | 0        | 0        | 0        | 0        | 0        | 0        | 0        | 0          | 0     |         |
| Total Veterans                 | 34       | 9        | 15       | 142      | 697      | 221      | 94       | 81       | 221        | 1,514 | 76.5    |
| Female Veterans                |          |          |          |          |          |          |          |          |            |       |         |
| (Included Above)               | 2        | 0        | 2        | 0        | 0        | 5        | 0        | 0        | 29         | 38    | 89.5    |
| Partners/Widows                | 29       | 29       | 73       | 274      | 372      | 155      | 121      | 130      | 241        | 1,424 | 76.1    |
| Total Service Pensioners       | 63       | 38       | 88       | 416      | 1,069    | 376      | 215      | 211      | 462        | 2,938 | 76.3    |
| Income Support Supplement      | 3        | 9        | 19       | 52       | 95       | 94       | 144      | 274      | 469        | 1,159 | 85.4    |
| Social Security Age Pensioners | 0        | 0        | 0        | 31       | 32       | 6        | 10       | 5        | 10         | 94    | 74.8    |
| Commonwealth Seniors Health    |          |          |          |          |          |          |          |          |            |       |         |
| Card holders                   | 0        | 0        | 1        | 7        | 23       | 8        | 1        | 11       | 19         | 70    | 80.4    |
| Net Total Income Support       | 66       | 47       | 108      | 506      | 1,219    | 484      | 370      | 501      | 960        | 4,261 | 78.8    |

### **Northern Territory**

|                                | Under 55 | 55 to 59 | 60 to 64 | 65 to 69 | 70 to 74 | 75 to 79 | 80 to 84 | 85 to 89 | 90 or over | Total | Ave Age |
|--------------------------------|----------|----------|----------|----------|----------|----------|----------|----------|------------|-------|---------|
| Old Age                        | 0        | 0        | 1        | 19       | 92       | 46       | 14       | 10       | 7          | 189   | 75.3    |
| Permanently Incapacitated      |          |          |          |          |          |          |          |          |            |       |         |
| Under Pension Age              | 2        | 1        | 3        | 1        | 0        | 0        | 0        | 0        | 0          | 7     | 57.1    |
| Tuberculosis                   | 0        | 0        | 0        | 0        | 0        | 0        | 0        | 0        | 0          | 0     |         |
| Total Veterans                 | 2        | 1        | 4        | 20       | 92       | 46       | 14       | 10       | 7          | 196   | 74.6    |
| Female Veterans                |          |          |          |          |          |          |          |          |            |       |         |
| (Included Above)               | 2        | 0        | 0        | 0        | 0        | 0        | 0        | 0        | 1          | 3     | 65.0    |
| Partners/Widows                | 3        | 4        | 7        | 20       | 36       | 23       | 11       | 12       | 10         | 126   | 74.4    |
| Total Service Pensioners       | 5        | 5        | 11       | 40       | 128      | 69       | 25       | 22       | 17         | 322   | 74.5    |
| Income Support Supplement      | 0        | 2        | 3        | 8        | 13       | 13       | 6        | 11       | 12         | 68    | 78.5    |
| Social Security Age Pensioners | 0        | 0        | 0        | 6        | 5        | 1        | 0        | 0        | 1          | 13    | 72.2    |
| Commonwealth Seniors Health    |          |          |          |          |          |          |          |          |            |       |         |
| Card holders                   | 0        | 0        | 0        | 1        | 5        | 1        | 3        | 3        | 1          | 14    | 79.7    |
| Net Total Income Support       | 5        | 7        | 14       | 55       | 151      | 84       | 34       | 36       | 31         | 417   | 75.3    |

Table 07: Income Support Beneficiaries by State, Benefit Entitlement and Age Group - March 2020

**Australian Capital Territory** 

|                                | Under 55 | 55 to 59 | 60 to 64 | 65 to 69 | 70 to 74 | 75 to 79 | 80 to 84 | 85 to 89 | 90 or over | Total | Ave Age |
|--------------------------------|----------|----------|----------|----------|----------|----------|----------|----------|------------|-------|---------|
| Old Age                        | 0        | 0        | 4        | 42       | 215      | 115      | 89       | 60       | 60         | 585   | 77.9    |
| Permanently Incapacitated      |          |          |          |          |          |          |          |          |            |       |         |
| Under Pension Age              | 3        | 0        | 5        | 0        | 0        | 0        | 0        | 0        | 0          | 8     | 54.8    |
| Tuberculosis                   | 0        | 0        | 0        | 0        | 0        | 0        | 0        | 0        | 0          | 0     |         |
| Total Veterans                 | 3        | 0        | 9        | 42       | 215      | 115      | 89       | 60       | 60         | 593   | 77.6    |
| Female Veterans                |          |          |          |          |          |          |          |          |            |       |         |
| (Included Above)               | 0        | 0        | 1        | 0        | 0        | 2        | 0        | 1        | 1          | 5     | 79.6    |
| Partners/Widows                | 1        | 7        | 26       | 87       | 151      | 103      | 68       | 67       | 64         | 574   | 77.0    |
| Total Service Pensioners       | 4        | 7        | 35       | 129      | 366      | 218      | 157      | 127      | 124        | 1,167 | 77.3    |
| Income Support Supplement      | 0        | 3        | 6        | 9        | 18       | 22       | 26       | 48       | 147        | 279   | 87.0    |
| Social Security Age Pensioners | 0        | 0        | 0        | 9        | 12       | 7        | 2        | 5        | 8          | 43    | 78.0    |
| Commonwealth Seniors Health    |          |          |          |          |          |          |          |          |            |       |         |
| Card holders                   | 0        | 0        | 1        | 11       | 51       | 34       | 27       | 12       | 12         | 148   | 77.7    |
| Net Total Income Support       | 4        | 10       | 42       | 158      | 447      | 281      | 212      | 192      | 291        | 1,637 | 79.0    |

#### Overseas

|                                | Under 55 | 55 to 59 | 60 to 64 | 65 to 69 | 70 to 74 | 75 to 79 | 80 to 84 | 85 to 89 | 90 or over | Total | Ave Age |
|--------------------------------|----------|----------|----------|----------|----------|----------|----------|----------|------------|-------|---------|
| Old Age                        | 0        | 0        | 1        | 22       | 130      | 50       | 22       | 18       | 54         | 297   | 78.1    |
| Permanently Incapacitated      |          |          |          |          |          |          |          |          |            |       |         |
| Under Pension Age              | 9        | 1        | 3        | 1        | 0        | 0        | 0        | 0        | 0          | 14    | 52.4    |
| Tuberculosis                   | 0        | 0        | 0        | 0        | 0        | 0        | 0        | 0        | 0          | 0     |         |
| Total Veterans                 | 9        | 1        | 4        | 23       | 130      | 50       | 22       | 18       | 54         | 311   | 76.9    |
| Female Veterans                |          |          |          |          |          |          |          |          |            |       |         |
| (Included Above)               | 0        | 0        | 0        | 0        | 0        | 1        | 0        | 0        | 0          | 1     | 77.0    |
| Partners/Widows                | 11       | 5        | 7        | 22       | 35       | 27       | 48       | 52       | 60         | 267   | 80.1    |
| Total Service Pensioners       | 20       | 6        | 11       | 45       | 165      | 77       | 70       | 70       | 114        | 578   | 78.4    |
| Income Support Supplement      | 3        | 2        | 4        | 10       | 7        | 7        | 11       | 5        | 9          | 58    | 76.0    |
| Social Security Age Pensioners | 0        | 0        | 0        | 4        | 3        | 2        | 2        | 0        | 1          | 12    | 74.1    |
| Commonwealth Seniors Health    |          |          |          |          |          |          |          |          |            |       | /       |
| Card holders                   | 0        | 0        | 0        | 0        | 0        | 0        | 0        | 0        | 0          | 0     |         |
| Net Total Income Support       | 23       | 8        | 15       | 59       | 175      | 86       | 83       | 75       | 124        | 648   | 78.1    |

Table 08: Service Pensioners by Rate, Rate Level and State - March 2020

|         |            |              | NSW      | VIC      | QLD      | SA       | WA       | TAS      | NT       | ACT      | O'seas   | Total    |
|---------|------------|--------------|----------|----------|----------|----------|----------|----------|----------|----------|----------|----------|
| Married | Less than  | Persons      | 6,406    | 4,089    | 8,519    | 2,168    | 2,911    | 758      | 99       | 669      | 100      | 25,719   |
|         | Maximum    | Ave' payment | \$390.98 | \$400.65 | \$400.50 | \$406.10 | \$418.22 | \$404.43 | \$371.63 | \$280.69 | \$411.02 | \$397.56 |
|         | Maximum    | Persons      | 10,022   | 6,862    | 8,424    | 3,221    | 3,731    | 1,161    | 76       | 176      | 109      | 33,782   |
|         |            | Ave' payment | \$648.97 | \$648.79 | \$648.78 | \$649.55 | \$649.15 | \$648.88 | \$654.27 | \$648.70 | \$673.29 | \$649.05 |
|         | Total      | Persons      | 16,428   | 10,951   | 16,943   | 5,389    | 6,642    | 1,919    | 175      | 845      | 209      | 59,501   |
|         |            | Ave' payment | \$548.37 | \$556.14 | \$523.94 | \$551.61 | \$547.94 | \$552.32 | \$494.38 | \$357.34 | \$547.81 | \$540.34 |
| Single  | Less than  | Persons      | 2,714    | 2,102    | 2,715    | 1,008    | 1,334    | 398      | 51       | 187      | 173      | 10,682   |
|         | Maximum    | Ave' payment | \$570.62 | \$588.00 | \$554.77 | \$599.98 | \$583.33 | \$568.54 | \$516.42 | \$418.83 | \$635.30 | \$572.42 |
|         | Maximum    | Persons      | 5,740    | 3,933    | 4,701    | 1,983    | 2,281    | 621      | 96       | 135      | 196      | 19,686   |
|         |            | Ave' payment | \$860.60 | \$860.60 | \$860.59 | \$860.59 | \$860.59 | \$860.58 | \$860.60 | \$860.60 | \$860.60 | \$860.59 |
|         | Total      | Persons      | 8,454    | 6,035    | 7,416    | 2,991    | 3,615    | 1,019    | 147      | 322      | 369      | 30,368   |
|         |            | Ave' payment | \$767.50 | \$765.65 | \$748.63 | \$772.76 | \$758.28 | \$746.52 | \$741.19 | \$604.05 | \$754.97 | \$759.23 |
| Other   | Fixed Rate | Persons      | 1        | 1        | 2        | 2        | 1        | 0        | 0        | 0        | 0        | 7        |
|         |            | Ave' payment | \$24.30  | \$35.90  | \$18.20  | \$16.75  | \$28.90  |          |          |          |          | \$22.71  |
| Total   | Less than  | Persons      | 9,120    | 6,191    | 11,234   | 3,176    | 4,245    | 1,156    | 150      | 856      | 273      | 36,401   |
|         | Maximum    | Ave' payment | \$444.44 | \$464.26 | \$437.78 | \$467.63 | \$470.11 | \$460.93 | \$420.86 | \$310.87 | \$553.15 | \$448.87 |
|         | Maximum    | Persons      | 15,762   | 10,795   | 13,125   | 5,204    | 6,012    | 1,782    | 172      | 311      | 305      | 53,468   |
|         |            | Ave' payment | \$726.04 | \$725.96 | \$724.64 | \$729.97 | \$729.37 | \$722.66 | \$769.43 | \$740.68 | \$793.66 | \$726.93 |
|         | Fixed Rate | Persons      | 1        | 1        | 2        | 2        | 1        | 0        | 0        | 0        | 0        | 7        |
|         |            | Ave' payment | \$24.30  | \$35.90  | \$18.20  | \$16.75  | \$28.90  |          |          |          |          | \$22.71  |
|         | Total      | Persons      | 24,883   | 16,987   | 24,361   | 8,382    | 10,258   | 2,938    | 322      | 1,167    | 578      | 89,876   |
|         |            | Ave' payment | \$622.80 | \$630.54 | \$592.30 | \$630.40 | \$622.01 | \$619.68 | \$607.05 | \$425.41 | \$680.06 | \$614.26 |

Table 09: Disability Pensioners by Rate and State - March 2020

|                    |              | NSW    | VIC    | QLD    | SA    | WA    | TAS   | NT  | ACT   | O'seas | Total  |
|--------------------|--------------|--------|--------|--------|-------|-------|-------|-----|-------|--------|--------|
| General Rate       | 010          | 1,379  | 894    | 1,651  | 396   | 587   | 148   | 73  | 347   | 64     | 5,539  |
|                    | 015          | 8      | 8      | 3      | 1     | 2     | 1     | 1   | 1     | 0      | 25     |
|                    | 020          | 1,216  | 844    | 1,662  | 372   | 511   | 153   | 66  | 261   | 72     | 5,157  |
|                    | 025          | 4      | 3      | 3      | 1     | 4     | 1     | 0   | 0     | 0      | 16     |
|                    | 030          | 1,414  | 961    | 1,996  | 399   | 671   | 199   | 70  | 354   | 77     | 6,141  |
|                    | 035          | 0      | 1      | 0      | 0     | 1     | 0     | 0   | 0     | 0      | 2      |
|                    | 040          | 1,614  | 1,031  | 2,291  | 401   | 612   | 203   | 76  | 326   | 72     | 6,626  |
|                    | 045          | 0      | 0      | 0      | 0     | 0     | 0     | 0   | 0     | 0      | 0      |
|                    | 050          | 995    | 723    | 1,440  | 268   | 413   | 151   | 44  | 178   | 45     | 4,257  |
|                    | 055          | 0      | 0      | 0      | 1     | 1     | 0     | 0   | 0     | 0      | 2      |
|                    | 060          | 1,041  | 729    | 1,412  | 278   | 447   | 136   | 46  | 157   | 37     | 4,283  |
|                    | 065          | 0      | 0      | 0      | 0     | 0     | 0     | 0   | 0     | 0      | 0      |
|                    | 070          | 655    | 445    | 954    | 179   | 250   | 83    | 41  | 96    | 24     | 2,727  |
|                    | 075          | 1      | 2      | 0      | 1     | 0     | 0     | 0   | 0     | 0      | 4      |
|                    | 080          | 771    | 546    | 904    | 209   | 293   | 89    | 25  | 106   | 34     | 2,977  |
|                    | 085          | 0      | 0      | 0      | 0     | 0     | 0     | 0   | 0     | 0      | 0      |
|                    | 090          | 731    | 417    | 1,017  | 182   | 297   | 90    | 17  | 75    | 29     | 2,855  |
|                    | 095          | 0      | 0      | 0      | 0     | 0     | 0     | 0   | 0     | 0      | 0      |
|                    | 100          | 2,480  | 1,669  | 3,351  | 581   | 998   | 288   | 69  | 233   | 70     | 9,739  |
|                    | EDA          | 1,205  | 883    | 1,366  | 210   | 199   | 67    | 11  | 59    | 21     | 4,021  |
|                    | Total        | 13,514 | 9,156  | 18,050 | 3,479 | 5,286 | 1,609 | 539 | 2,193 | 545    | 54,371 |
| Intermediate       | Intermediate | 174    | 104    | 249    | 66    | 73    | 22    | 5   | 14    | 5      | 712    |
|                    | Total        | 174    | 104    | 249    | 66    | 73    | 22    | 5   | 14    | 5      | 712    |
| Special Rate       | Blind        | 34     | 19     | 30     | 3     | 10    | 2     | 0   | 3     | 0      | 101    |
|                    | TPI          | 6,968  | 4,021  | 9,308  | 2,277 | 3,072 | 971   | 122 | 367   | 202    | 27,308 |
|                    | TTI          | 14     | 9      | 26     | 9     | 3     | 3     | 0   | 1     | 0      | 65     |
|                    | Total        | 7,016  | 4,049  | 9,364  | 2,289 | 3,085 | 976   | 122 | 371   | 202    | 27,474 |
| <b>Grand Total</b> |              | 20,704 | 13,309 | 27,663 | 5,834 | 8,444 | 2,607 | 666 | 2,578 | 752    | 82,557 |

Table 10: Disability Pensioners by Rate and Conflict - March 2020

|                 |         | Second<br>World War | korea,<br>Malaya &<br>FESR | Vietnam | Gulf War | East Timor | Afghanistan | War in Iraq<br>(2003) | Other<br>Operations | Peace-<br>keeping<br>Forces | Non-<br>operational<br>Service | All Wars |
|-----------------|---------|---------------------|----------------------------|---------|----------|------------|-------------|-----------------------|---------------------|-----------------------------|--------------------------------|----------|
| General         | 010     | 323                 | 252                        | 718     | 45       | 284        | 49          | 22                    | 65                  | 56                          | 3,847                          | 5,539    |
| Rate            | 015     | 20                  | 1                          | 2       | 0        | 0          | 0           | 0                     | 0                   | 0                           | 2                              | 25       |
|                 | 020     | 324                 | 338                        | 774     | 38       | 246        | 44          | 23                    | 65                  | 66                          | 3,394                          | 5,157    |
|                 | 025     | 10                  | 2                          | 2       | 0        | 0          | 0           | 0                     | 0                   | 0                           | 2                              | 16       |
|                 | 030     | 415                 | 419                        | 866     | 55       | 319        | 54          | 24                    | 77                  | 79                          | 4,038                          | 6,141    |
|                 | 035     | 2                   | 0                          | 0       | 0        | 0          | 0           | 0                     | 0                   | 0                           | 0                              | 2        |
|                 | 040     | 502                 | 601                        | 1,165   | 78       | 397        | 67          | 30                    | 114                 | 119                         | 3,893                          | 6,626    |
|                 | 045     | 0                   | 0                          | 0       | 0        | 0          | 0           | 0                     | 0                   | 0                           | 0                              | 0        |
|                 | 050     | 382                 | 359                        | 811     | 52       | 248        | 41          | 28                    | 95                  | 89                          | 2,363                          | 4,257    |
|                 | 055     | 2                   | 0                          | 0       | 0        | 0          | 0           | 0                     | 0                   | 0                           | 0                              | 2        |
|                 | 060     | 363                 | 365                        | 1,005   | 53       | 257        | 43          | 29                    | 96                  | 106                         | 2,208                          | 4,283    |
|                 | 065     | 0                   | 0                          | 0       | 0        | 0          | 0           | 0                     | 0                   | 0                           | 0                              | 0        |
|                 | 070     | 279                 | 262                        | 669     | 29       | 157        | 29          | 15                    | 57                  | 70                          | 1,315                          | 2,727    |
|                 | 075     | 1                   | 0                          | 0       | 0        | 0          | 0           | 0                     | 0                   | 0                           | 3                              | 4        |
|                 | 080     | 296                 | 328                        | 885     | 40       | 196        | 38          | 20                    | 69                  | 78                          | 1,250                          | 2,977    |
|                 | 085     | 0                   | 0                          | 0       | 0        | 0          | 0           | 0                     | 0                   | 0                           | 0                              | 0        |
|                 | 090     | 291                 | 344                        | 981     | 46       | 186        | 30          | 19                    | 73                  | 69                          | 1,040                          | 2,855    |
|                 | 095     | 0                   | 0                          | 0       | 0        | 0          | 0           | 0                     | 0                   | 0                           | 0                              | 0        |
|                 | 100     | 1,056               | 1,146                      | 2,961   | 154      | 662        | 115         | 60                    | 269                 | 313                         | 3,871                          | 9,739    |
|                 | EDA     | 1,171               | 1,302                      | 1,576   | 4        | 14         | 1           | 1                     | 6                   | 42                          | 450                            | 4,021    |
|                 | Total   | 5,437               | 5,719                      | 12,415  | 594      | 2,966      | 511         | 271                   | 986                 | 1,087                       | 27,676                         | 54,371   |
| Inter-          | Inter-  |                     |                            |         |          |            |             |                       |                     |                             |                                |          |
| mediate         | mediate | 13                  | 43                         | 278     | 3        | 32         | 5           | 3                     | 14                  | 19                          | 341                            | 712      |
|                 | Total   | 13                  | 43                         | 278     | 3        | 32         | 5           | 3                     | 14                  | 19                          | 341                            | 712      |
| Special         | Blind   | 64                  | 21                         | 16      | 0        | 0          | 0           | 0                     | 0                   | 1                           | 6                              | 101      |
| Rate            | TPI     | 222                 | 1,639                      | 19,572  | 181      | 1,163      | 137         | 74                    | 572                 | 540                         | 4,765                          | 27,308   |
|                 | TTI     | 0                   | 0                          | 0       | 3        | 29         | 3           | 3                     | 12                  | 4                           | 20                             | 65       |
|                 | Total   | 286                 | 1,660                      | 19,588  | 184      | 1,192      | 140         | 77                    | 584                 | 545                         | 4,791                          | 27,474   |
| <b>Grand To</b> | tal     | 5,736               | 7,422                      | 32,281  | 781      | 4,190      | 656         | 351                   | 1,584               | 1,651                       | 32,808                         | 82,557   |

Table 11: Disability Pensioners by Conflict, Rate Group and State - March 2020

|                 |                | NSW   | VIC   | QLD   | SA    | WA    | TAS   | NT  | ACT | O'seas | Total  |
|-----------------|----------------|-------|-------|-------|-------|-------|-------|-----|-----|--------|--------|
| Second World    | General Rate - |       |       |       |       |       |       |     |     |        |        |
| War             | 10-45%         | 505   | 387   | 278   | 153   | 179   | 41    | 1   | 43  | 9      | 1,596  |
|                 | General Rate - |       |       |       |       |       |       |     |     |        |        |
|                 | 50-95%         | 548   | 407   | 315   | 135   | 131   | 49    | 1   | 16  | 12     | 1,614  |
|                 | General Rate - |       |       |       |       |       |       |     |     |        |        |
|                 | 100%           | 359   | 277   | 210   | 66    | 86    | 30    | 1   | 23  | 4      | 1,056  |
|                 | General Rate - |       |       |       |       |       |       |     |     |        |        |
|                 | EDA            | 448   | 331   | 249   | 71    | 42    | 13    | 3   | 12  | 2      | 1,171  |
|                 | Intermediate   | 4     | 7     | 1     | 0     | 0     | 0     | 0   | 1   | 0      | 13     |
|                 | Special Rate   | 106   | 55    | 56    | 16    | 25    | 20    | 1   | 5   | 2      | 286    |
|                 | Total          | 1,970 | 1,464 | 1,109 | 441   | 463   | 153   | 7   | 100 | 29     | 5,736  |
| Korea, Malaya 8 |                |       |       |       |       |       |       |     |     |        |        |
| FESR            | 10-45%         | 431   | 223   | 482   | 97    | 219   | 58    | 6   | 83  | 14     | 1,613  |
|                 | General Rate - |       |       |       |       |       |       |     |     |        |        |
|                 | 50-95%         | 449   | 234   | 552   | 96    | 184   | 67    | 8   | 59  | 9      | 1,658  |
|                 | General Rate - |       |       |       |       |       |       |     |     |        |        |
|                 | 100%           | 349   | 151   | 350   | 70    | 135   | 40    | 5   | 35  | 11     | 1,146  |
|                 | General Rate - |       |       |       |       |       |       |     |     |        |        |
|                 | EDA            | 423   | 227   | 455   | 66    | 76    | 27    | 1   | 21  | 6      | 1,302  |
|                 | Intermediate   | 16    | 3     | 12    | 6     | 4     | 1     | 1   | 0   | 0      | 43     |
|                 | Special Rate   | 454   | 171   | 575   | 120   | 246   | 41    | 6   | 39  | 8      | 1,660  |
|                 | Total          | 2,122 | 1,009 | 2,426 | 455   | 864   | 234   | 27  | 237 | 48     | 7,422  |
| Vietnam         | General Rate - |       |       |       |       |       |       |     |     |        |        |
|                 | 10-45%         | 859   | 686   | 978   | 274   | 349   | 128   | 16  | 192 | 45     | 3,527  |
|                 | General Rate - |       |       |       |       |       |       |     |     |        |        |
|                 | 50-95%         | 1,064 | 840   | 1,289 | 353   | 436   | 144   | 30  | 142 | 53     | 4,351  |
|                 | General Rate - |       |       |       |       |       |       |     |     |        |        |
|                 | 100%           | 800   | 581   | 893   | 188   | 287   | 86    | 22  | 79  | 25     | 2,961  |
|                 | General Rate - |       |       |       |       |       |       |     |     |        |        |
|                 | EDA            | 386   | 355   | 587   | 86    | 85    | 25    | 5   | 32  | 15     | 1,576  |
|                 | Intermediate   | 88    | 50    | 81    | 21    | 27    | 3     | 2   | 4   | 2      | 278    |
|                 | Special Rate   | 5,194 | 3,121 | 6,089 | 1,783 | 2,258 | 688   | 69  | 247 | 139    | 19,588 |
|                 | Total          | 8,391 | 5,633 | 9,917 | 2,705 | 3,442 | 1,074 | 144 | 696 | 279    | 32,281 |

Note: Veterans are counted under each conflict from which he or she has accepted disabilities. Please see Conflict Groupings note on first page.

Source: DVA Ad hoc Information System.

Table 11: Disability Pensioners by Conflict, Rate Group and State - March 2020

|             |                | NSW | VIC | QLD   | SA  | WA  | TAS | NT | ACT | O'seas | Total |
|-------------|----------------|-----|-----|-------|-----|-----|-----|----|-----|--------|-------|
| Gulf War    | General Rate - |     |     |       |     |     |     |    |     |        |       |
|             | 10-45%         | 79  | 30  | 51    | 11  | 17  | 6   | 3  | 15  | 4      | 216   |
|             | General Rate - |     |     |       |     |     |     |    |     |        |       |
|             | 50-95%         | 69  | 28  | 62    | 6   | 27  | 7   | 4  | 14  | 3      | 220   |
|             | General Rate - |     |     |       |     |     |     |    |     |        |       |
|             | 100%           | 46  | 24  | 35    | 6   | 28  | 7   | 2  | 6   | 0      | 154   |
|             | General Rate - |     |     |       |     |     |     |    |     |        |       |
|             | EDA            | 0   | 0   | 4     | 0   | 0   | 0   | 0  | 0   | 0      | 4     |
|             | Intermediate   | 0   | 0   | 1     | 0   | 0   | 1   | 0  | 1   | 0      | 3     |
|             | Special Rate   | 66  | 26  | 51    | 7   | 22  | 7   | 0  | 3   | 2      | 184   |
|             | Total          | 260 | 108 | 204   | 30  | 94  | 28  | 9  | 39  | 9      | 781   |
| East Timor  | General Rate - |     |     |       |     |     |     |    |     |        |       |
|             | 10-45%         | 231 | 166 | 522   | 41  | 113 | 38  | 28 | 81  | 26     | 1,246 |
|             | General Rate - |     |     |       |     |     |     |    |     |        |       |
|             | 50-95%         | 203 | 129 | 464   | 32  | 105 | 36  | 19 | 48  | 8      | 1,044 |
|             | General Rate - |     |     |       |     |     |     |    |     |        |       |
|             | 100%           | 119 | 90  | 299   | 27  | 64  | 26  | 12 | 20  | 5      | 662   |
|             | General Rate - |     |     |       |     |     |     |    |     |        |       |
|             | EDA            | 4   | 0   | 9     | 0   | 0   | 0   | 0  | 1   | 0      | 14    |
|             | Intermediate   | 2   | 3   | 15    | 3   | 5   | 2   | 1  | 1   | 0      | 32    |
|             | Special Rate   | 240 | 149 | 613   | 55  | 67  | 30  | 8  | 17  | 13     | 1,192 |
|             | Total          | 799 | 537 | 1,922 | 158 | 354 | 132 | 68 | 168 | 52     | 4,190 |
| Afghanistan | General Rate - |     |     |       |     |     |     |    |     |        |       |
|             | 10-45%         | 56  | 26  | 39    | 4   | 48  | 8   | 4  | 20  | 9      | 214   |
|             | General Rate - |     |     |       |     |     |     |    |     |        |       |
|             | 50-95%         | 51  | 21  | 41    | 2   | 46  | 5   | 4  | 8   | 3      | 181   |
|             | General Rate - |     |     |       |     |     |     |    |     |        |       |
|             | 100%           | 30  | 10  | 33    | 2   | 27  | 6   | 0  | 7   | 0      | 115   |
|             | General Rate - |     |     |       |     |     |     |    |     |        |       |
|             | EDA            | 1   | 0   | 0     | 0   | 0   | 0   | 0  | 0   | 0      | 1     |
|             | Intermediate   | 0   | 1   | 2     | 0   | 1   | 0   | 0  | 1   | 0      | 5     |
|             | Special Rate   | 37  | 12  | 38    | 7   | 37  | 5   | 0  | 3   | 1      | 140   |
|             | Total          | 175 | 70  | 153   | 15  | 159 | 24  | 8  | 39  | 13     | 656   |

Note: Veterans are counted under each conflict from which he or she has accepted disabilities. Please see Conflict Groupings note on first page.

Source: DVA Ad hoc Information System.

Table 11: Disability Pensioners by Conflict, Rate Group and State - March 2020

|              |                | NSW | VIC | QLD | SA | WA  | TAS | NT | ACT | O'seas | Total |
|--------------|----------------|-----|-----|-----|----|-----|-----|----|-----|--------|-------|
| War in Iraq  | General Rate - |     |     |     |    |     |     |    |     |        |       |
| (2003)       | 10-45%         | 25  | 10  | 30  | 7  | 14  | 2   | 1  | 6   | 4      | 99    |
| ,            | General Rate - |     |     |     |    |     |     |    |     |        |       |
|              | 50-95%         | 35  | 8   | 32  | 6  | 19  | 2   | 1  | 5   | 3      | 111   |
|              | General Rate - |     |     |     |    |     |     |    |     |        |       |
|              | 100%           | 17  | 10  | 18  | 2  | 9   | 0   | 1  | 1   | 2      | 60    |
|              | General Rate - |     |     |     |    |     |     |    |     |        |       |
|              | EDA            | 0   | 0   | 1   | 0  | 0   | 0   | 0  | 0   | 0      | 1     |
|              | Intermediate   | 0   | 0   | 0   | 1  | 1   | 1   | 0  | 0   | 0      | 3     |
|              | Special Rate   | 18  | 6   | 36  | 3  | 8   | 5   | 0  | 1   | 0      | 77    |
|              | Total          | 95  | 34  | 117 | 19 | 51  | 10  | 3  | 13  | 9      | 351   |
| Other        | General Rate - |     |     |     |    |     |     |    |     |        |       |
| Operations   | 10-45%         | 77  | 45  | 119 | 10 | 30  | 9   | 1  | 23  | 7      | 321   |
| •            | General Rate - |     |     |     |    |     |     |    |     |        |       |
|              | 50-95%         | 78  | 49  | 164 | 11 | 29  | 19  | 5  | 30  | 5      | 390   |
|              | General Rate - |     |     |     |    |     |     |    |     |        |       |
|              | 100%           | 52  | 32  | 122 | 12 | 27  | 3   | 2  | 14  | 5      | 269   |
|              | General Rate - |     |     |     |    |     |     |    |     |        |       |
|              | EDA            | 0   | 1   | 4   | 0  | 1   | 0   | 0  | 0   | 0      | 6     |
|              | Intermediate   | 1   | 2   | 7   | 1  | 2   | 1   | 0  | 0   | 0      | 14    |
|              | Special Rate   | 117 | 64  | 276 | 32 | 52  | 17  | 4  | 12  | 10     | 584   |
|              | Total          | 325 | 193 | 692 | 66 | 141 | 49  | 12 | 79  | 27     | 1,584 |
| Peacekeeping | General Rate - |     |     |     |    |     |     |    |     |        |       |
| Forces       | 10-45%         | 70  | 36  | 136 | 10 | 17  | 9   | 5  | 31  | 6      | 320   |
|              | General Rate - |     |     |     |    |     |     |    |     |        |       |
|              | 50-95%         | 90  | 51  | 169 | 25 | 35  | 7   | 8  | 24  | 3      | 412   |
|              | General Rate - |     |     |     |    |     |     |    |     |        |       |
|              | 100%           | 56  | 41  | 131 | 13 | 36  | 10  | 4  | 20  | 2      | 313   |
|              | General Rate - |     |     |     |    |     |     |    |     |        |       |
|              | EDA            | 6   | 9   | 16  | 4  | 0   | 2   | 0  | 4   | 1      | 42    |
|              | Intermediate   | 2   | 4   | 5   | 1  | 4   | 1   | 0  | 1   | 1      | 19    |
|              | Special Rate   | 107 | 87  | 254 | 19 | 41  | 17  | 5  | 9   | 6      | 545   |
|              | Total          | 331 | 228 | 711 | 72 | 133 | 46  | 22 | 89  | 19     | 1,651 |

Note: Veterans are counted under each conflict from which he or she has accepted disabilities. Please see Conflict Groupings note on first page.

Source: DVA Ad hoc Information System.

- 26 -

Table 11: Disability Pensioners by Conflict, Rate Group and State - March 2020

|                 |                | NSW    | VIC    | QLD    | SA    | WA    | TAS   | NT  | ACT   | O'seas | Total  |
|-----------------|----------------|--------|--------|--------|-------|-------|-------|-----|-------|--------|--------|
| Non-operational | General Rate - |        |        |        |       |       |       |     |       |        |        |
| Service         | 10-45%         | 3,514  | 2,241  | 5,205  | 996   | 1,521 | 439   | 223 | 858   | 179    | 15,176 |
|                 | General Rate - |        |        |        |       |       |       |     |       |        |        |
|                 | 50-95%         | 1,879  | 1,220  | 2,997  | 511   | 826   | 253   | 103 | 314   | 76     | 8,179  |
|                 | General Rate - |        |        |        |       |       |       |     |       |        |        |
|                 | 100%           | 880    | 562    | 1,554  | 232   | 410   | 105   | 25  | 77    | 26     | 3,871  |
|                 | General Rate - |        |        |        |       |       |       |     |       |        |        |
|                 | EDA            | 94     | 59     | 234    | 14    | 27    | 10    | 3   | 7     | 2      | 450    |
|                 | Intermediate   | 73     | 37     | 139    | 38    | 33    | 13    | 1   | 5     | 2      | 341    |
|                 | Special Rate   | 1,060  | 514    | 2,010  | 345   | 541   | 178   | 34  | 75    | 34     | 4,791  |
|                 | Total          | 7,500  | 4,633  | 12,139 | 2,136 | 3,358 | 998   | 389 | 1,336 | 319    | 32,808 |
| All Wars and    | General Rate - |        |        |        |       |       |       |     |       |        |        |
| Conflicts       | 10-45%         | 5,635  | 3,742  | 7,606  | 1,570 | 2,388 | 705   | 286 | 1,289 | 285    | 23,506 |
|                 | General Rate - |        |        |        |       |       |       |     |       |        |        |
|                 | 50-95%         | 4,194  | 2,862  | 5,727  | 1,118 | 1,701 | 549   | 173 | 612   | 169    | 17,105 |
|                 | General Rate - |        |        |        |       |       |       |     |       |        |        |
|                 | 100%           | 2,480  | 1,669  | 3,351  | 581   | 998   | 288   | 69  | 233   | 70     | 9,739  |
|                 | General Rate - |        |        |        |       |       |       |     |       |        |        |
|                 | EDA            | 1,205  | 883    | 1,366  | 210   | 199   | 67    | 11  | 59    | 21     | 4,021  |
|                 | Intermediate   | 174    | 104    | 249    | 66    | 73    | 22    | 5   | 14    | 5      | 712    |
|                 | Special Rate   | 7,016  | 4,049  | 9,364  | 2,289 | 3,085 | 976   | 122 | 371   | 202    | 27,474 |
|                 | Total          | 20,704 | 13,309 | 27,663 | 5,834 | 8,444 | 2,607 | 666 | 2,578 | 752    | 82,557 |

Table 12: Disability Pensioners by Age Group and Conflict - March 2020

|             | Second<br>World War | Korea,<br>Malaya &<br>FESR | Vietnam | Gulf War | East Timor | Afghan-<br>istan | War in Iraq<br>(2003) | Other<br>Operations | Peace-<br>keeping<br>Forces | Non-<br>operational<br>Service | All Wars |
|-------------|---------------------|----------------------------|---------|----------|------------|------------------|-----------------------|---------------------|-----------------------------|--------------------------------|----------|
| Under 25    | 0                   | 0                          | 0       | 0        | 0          | 0                | 0                     | 0                   | 0                           | 0                              | 0        |
| 25 to 29    | 0                   | 0                          | 0       | 0        | 0          | 0                | 0                     | 0                   | 0                           | 0                              | 0        |
| 30 to 34    | 0                   | 0                          | 0       | 0        | 0          | 0                | 0                     | 0                   | 0                           | 0                              | 0        |
| 35 to 39    | 0                   | 0                          | 0       | 0        | 202        | 36               | 29                    | 26                  | 1                           | 6                              | 272      |
| 40 to 44    | 0                   | 0                          | 0       | 7        | 748        | 87               | 35                    | 79                  | 33                          | 34                             | 906      |
| 45 to 49    | 0                   | 0                          | 0       | 128      | 960        | 168              | 71                    | 392                 | 155                         | 1,493                          | 3,038    |
| 50 to 54    | 0                   | 0                          | 0       | 199      | 900        | 152              | 80                    | 380                 | 324                         | 4,335                          | 5,969    |
| 55 to 59    | 0                   | 0                          | 0       | 213      | 704        | 118              | 69                    | 324                 | 315                         | 6,727                          | 8,189    |
| 60 to 64    | 0                   | 0                          | 31      | 146      | 402        | 64               | 44                    | 211                 | 282                         | 7,261                          | 8,257    |
| 65 to 69    | 0                   | 0                          | 2,851   | 65       | 188        | 27               | 21                    | 122                 | 256                         | 7,056                          | 10,467   |
| 70 to 74    | 0                   | 977                        | 20,540  | 21       | 77         | 4                | 2                     | 40                  | 158                         | 3,717                          | 24,728   |
| 75 to 79    | 0                   | 2,189                      | 5,948   | 1        | 7          | 0                | 0                     | 8                   | 87                          | 1,248                          | 8,187    |
| 80 to 84    | 0                   | 2,048                      | 2,012   | 1        | 2          | 0                | 0                     | 2                   | 28                          | 621                            | 3,992    |
| 85 to 89    | 0                   | 1,521                      | 680     | 0        | 0          | 0                | 0                     | 0                   | 8                           | 235                            | 2,169    |
| 90 or over  | 5,736               | 687                        | 219     | 0        | 0          | 0                | 0                     | 0                   | 4                           | 75                             | 6,383    |
| Total       | 5,736               | 7,422                      | 32,281  | 781      | 4,190      | 656              | 351                   | 1,584               | 1,651                       | 32,808                         | 82,557   |
| Average Age | 95.3                | ,<br>81.2                  | 73.6    | 56.2     | 51.3       | 51.2             | 51.9                  | 54.2                | 60.4                        | 62.4                           | 69.3     |

Table 12A: Disability Pensioners by Sex, Age Group and Conflict - March 2020

#### Males

|             | Second<br>World War | Korea,<br>Malaya &<br>FESR | Vietnam | Gulf War | East Timor | Afghan-<br>istan | War in Iraq<br>(2003) | Other<br>Operations | Peace-<br>keeping<br>Forces | Non-<br>operational<br>Service | All Wars |
|-------------|---------------------|----------------------------|---------|----------|------------|------------------|-----------------------|---------------------|-----------------------------|--------------------------------|----------|
| Under 25    | 0                   | 0                          | 0       | 0        | 0          | 0                | 0                     | 0                   | 0                           | 0                              | 0        |
| 25 to 29    | 0                   | 0                          | 0       | 0        | 0          | 0                | 0                     | 0                   | 0                           | 0                              | 0        |
| 30 to 34    | 0                   | 0                          | 0       | 0        | 0          | 0                | 0                     | 0                   | 0                           | 0                              | 0        |
| 35 to 39    | 0                   | 0                          | 0       | 0        | 190        | 23               | 25                    | 20                  | 1                           | 6                              | 242      |
| 40 to 44    | 0                   | 0                          | 0       | 6        | 684        | 77               | 33                    | 69                  | 28                          | 25                             | 819      |
| 45 to 49    | 0                   | 0                          | 0       | 120      | 889        | 155              | 62                    | 369                 | 145                         | 1,212                          | 2,634    |
| 50 to 54    | 0                   | 0                          | 0       | 189      | 835        | 142              | 74                    | 358                 | 297                         | 3,613                          | 5,130    |
| 55 to 59    | 0                   | 0                          | 0       | 207      | 660        | 113              | 65                    | 302                 | 300                         | 6,022                          | 7,397    |
| 60 to 64    | 0                   | 0                          | 31      | 142      | 391        | 63               | 42                    | 199                 | 274                         | 6,707                          | 7,673    |
| 65 to 69    | 0                   | 0                          | 2,848   | 64       | 186        | 26               | 20                    | 118                 | 255                         | 6,755                          | 10,154   |
| 70 to 74    | 0                   | 977                        | 20,529  | 21       | 74         | 4                | 2                     | 37                  | 158                         | 3,610                          | 24,605   |
| 75 to 79    | 0                   | 2,186                      | 5,914   | 1        | 7          | 0                | 0                     | 8                   | 87                          | 1,223                          | 8,126    |
| 80 to 84    | 0                   | 2,047                      | 2,004   | 1        | 2          | 0                | 0                     | 2                   | 28                          | 615                            | 3,977    |
| 85 to 89    | 0                   | 1,516                      | 679     | 0        | 0          | 0                | 0                     | 0                   | 8                           | 229                            | 2,157    |
| 90 or over  | 5,175               | 684                        | 217     | 0        | 0          | 0                | 0                     | 0                   | 4                           | 68                             | 5,811    |
| Total       | 5,175               | 7,410                      | 32,222  | 751      | 3,918      | 603              | 323                   | 1,482               | 1,585                       | 30,085                         | 78,725   |
| Average Age | 95.2                | 81.2                       | 73.6    | 56.4     | 51.4       | 51.7             | 52.1                  | 54.4                | 60.7                        | 62.8                           | 69.6     |

Table 12A: Disability Pensioners by Sex, Age Group and Conflict - March 2020

#### **Females**

|             | Second<br>World War | Korea,<br>Malaya &<br>FESR | Vietnam | Gulf War | East Timor | Afghan-<br>istan | War in Iraq<br>(2003) | Other<br>Operations | Peace-<br>keeping<br>Forces | Non-<br>operational<br>Service | All Wars |
|-------------|---------------------|----------------------------|---------|----------|------------|------------------|-----------------------|---------------------|-----------------------------|--------------------------------|----------|
| Under 25    | 0                   | 0                          | 0       | 0        | 0          | 0                | 0                     | 0                   | 0                           | 0                              | 0        |
| 25 to 29    | 0                   | 0                          | 0       | 0        | 0          | 0                | 0                     | 0                   | 0                           | 0                              | 0        |
| 30 to 34    | 0                   | 0                          | 0       | 0        | 0          | 0                | 0                     | 0                   | 0                           | 0                              | 0        |
| 35 to 39    | 0                   | 0                          | 0       | 0        | 12         | 13               | 4                     | 6                   | 0                           | 0                              | 30       |
| 40 to 44    | 0                   | 0                          | 0       | 1        | 64         | 10               | 2                     | 10                  | 5                           | 9                              | 87       |
| 45 to 49    | 0                   | 0                          | 0       | 8        | 71         | 13               | 9                     | 23                  | 10                          | 281                            | 404      |
| 50 to 54    | 0                   | 0                          | 0       | 10       | 65         | 10               | 6                     | 22                  | 27                          | 722                            | 839      |
| 55 to 59    | 0                   | 0                          | 0       | 6        | 44         | 5                | 4                     | 22                  | 15                          | 705                            | 792      |
| 60 to 64    | 0                   | 0                          | 0       | 4        | 11         | 1                | 2                     | 12                  | 8                           | 554                            | 584      |
| 65 to 69    | 0                   | 0                          | 3       | 1        | 2          | 1                | 1                     | 4                   | 1                           | 301                            | 313      |
| 70 to 74    | 0                   | 0                          | 11      | 0        | 3          | 0                | 0                     | 3                   | 0                           | 107                            | 123      |
| 75 to 79    | 0                   | 3                          | 34      | 0        | 0          | 0                | 0                     | 0                   | 0                           | 25                             | 61       |
| 80 to 84    | 0                   | 1                          | 8       | 0        | 0          | 0                | 0                     | 0                   | 0                           | 6                              | 15       |
| 85 to 89    | 0                   | 5                          | 1       | 0        | 0          | 0                | 0                     | 0                   | 0                           | 6                              | 12       |
| 90 or over  | 561                 | 3                          | 2       | 0        | 0          | 0                | 0                     | 0                   | 0                           | 7                              | 572      |
| Total       | 561                 | 12                         | 59      | 30       | 272        | 53               | 28                    | 102                 | 66                          | 2,723                          | 3,832    |
| Average Age | 95.9                | 87.0                       | 77.1    | 53.3     | 49.2       | 46.5             | 49.7                  | 52.5                | 53.2                        | 57.8                           | 62.8     |

Table 12B: Disability Pensioners by State, Age Group and Conflict - March 2020

#### **New South Wales**

|             | Second<br>World War | Korea,<br>Malaya &<br>FESR | Vietnam | Gulf War | East Timor | Afghan-<br>istan | War in Iraq<br>(2003) | Other<br>Operations | Peace-<br>keeping<br>Forces | Non-<br>operational<br>Service | All Wars |
|-------------|---------------------|----------------------------|---------|----------|------------|------------------|-----------------------|---------------------|-----------------------------|--------------------------------|----------|
| Under 25    | 0                   | 0                          | 0       | 0        | 0          | 0                | 0                     | 0                   | 0                           | 0                              | 0        |
| 25 to 29    | 0                   | 0                          | 0       | 0        | 0          | 0                | 0                     | 0                   | 0                           | 0                              | 0        |
| 30 to 34    | 0                   | 0                          | 0       | 0        | 0          | 0                | 0                     | 0                   | 0                           | 0                              | 0        |
| 35 to 39    | 0                   | 0                          | 0       | 0        | 35         | 10               | 11                    | 8                   | 0                           | 1                              | 57       |
| 40 to 44    | 0                   | 0                          | 0       | 3        | 126        | 25               | 12                    | 18                  | 9                           | 13                             | 177      |
| 45 to 49    | 0                   | 0                          | 0       | 35       | 173        | 45               | 14                    | 63                  | 23                          | 346                            | 643      |
| 50 to 54    | 0                   | 0                          | 0       | 55       | 167        | 33               | 22                    | 71                  | 57                          | 986                            | 1,310    |
| 55 to 59    | 0                   | 0                          | 0       | 82       | 150        | 31               | 16                    | 82                  | 59                          | 1,555                          | 1,907    |
| 60 to 64    | 0                   | 0                          | 13      | 55       | 94         | 18               | 14                    | 46                  | 59                          | 1,573                          | 1,826    |
| 65 to 69    | 0                   | 0                          | 687     | 17       | 40         | 12               | 6                     | 23                  | 56                          | 1,568                          | 2,380    |
| 70 to 74    | 0                   | 287                        | 5,382   | 12       | 13         | 1                | 0                     | 12                  | 34                          | 915                            | 6,428    |
| 75 to 79    | 0                   | 515                        | 1,543   | 0        | 0          | 0                | 0                     | 1                   | 21                          | 282                            | 2,032    |
| 80 to 84    | 0                   | 574                        | 493     | 1        | 1          | 0                | 0                     | 1                   | 11                          | 174                            | 1,079    |
| 85 to 89    | 0                   | 504                        | 189     | 0        | 0          | 0                | 0                     | 0                   | 2                           | 61                             | 669      |
| 90 or over  | 1,970               | 242                        | 84      | 0        | 0          | 0                | 0                     | 0                   | 0                           | 26                             | 2,196    |
| Total       | 1,970               | 2,122                      | 8,391   | 260      | 799        | 175              | 95                    | 325                 | 331                         | 7,500                          | 20,704   |
| Average Age | 95.3                | ,<br>81.9                  | 73.7    | 57.0     | 51.9       | 51.5             | 51.6                  | 54.9                | 61.4                        | 62.5                           | 70.7     |

Table 12B: Disability Pensioners by State, Age Group and Conflict - March 2020

#### Victoria

|             | Second<br>World War | Korea,<br>Malaya &<br>FESR | Vietnam | Gulf War | East Timor | Afghan-<br>istan | War in Iraq<br>(2003) | Other<br>Operations | Peace-<br>keeping<br>Forces | Non-<br>operational<br>Service | All Wars |
|-------------|---------------------|----------------------------|---------|----------|------------|------------------|-----------------------|---------------------|-----------------------------|--------------------------------|----------|
| Under 25    | 0                   | 0                          | 0       | 0        | 0          | 0                | 0                     | 0                   | 0                           | 0                              | 0        |
| 25 to 29    | 0                   | 0                          | 0       | 0        | 0          | 0                | 0                     | 0                   | 0                           | 0                              | 0        |
| 30 to 34    | 0                   | 0                          | 0       | 0        | 0          | 0                | 0                     | 0                   | 0                           | 0                              | 0        |
| 35 to 39    | 0                   | 0                          | 0       | 0        | 30         | 3                | 4                     | 1                   | 0                           | 1                              | 37       |
| 40 to 44    | 0                   | 0                          | 0       | 0        | 109        | 7                | 3                     | 12                  | 3                           | 3                              | 128      |
| 45 to 49    | 0                   | 0                          | 0       | 21       | 121        | 19               | 7                     | 45                  | 35                          | 202                            | 410      |
| 50 to 54    | 0                   | 0                          | 0       | 31       | 123        | 20               | 5                     | 51                  | 51                          | 609                            | 835      |
| 55 to 59    | 0                   | 0                          | 0       | 28       | 73         | 14               | 6                     | 38                  | 42                          | 1,013                          | 1,188    |
| 60 to 64    | 0                   | 0                          | 2       | 19       | 51         | 2                | 6                     | 28                  | 32                          | 1,086                          | 1,210    |
| 65 to 69    | 0                   | 0                          | 423     | 8        | 21         | 3                | 3                     | 12                  | 32                          | 1,009                          | 1,495    |
| 70 to 74    | 0                   | 113                        | 3,909   | 1        | 8          | 2                | 0                     | 5                   | 17                          | 453                            | 4,410    |
| 75 to 79    | 0                   | 279                        | 915     | 0        | 1          | 0                | 0                     | 1                   | 12                          | 149                            | 1,196    |
| 80 to 84    | 0                   | 285                        | 274     | 0        | 0          | 0                | 0                     | 0                   | 3                           | 67                             | 528      |
| 85 to 89    | 0                   | 229                        | 84      | 0        | 0          | 0                | 0                     | 0                   | 1                           | 28                             | 316      |
| 90 or over  | 1,464               | 103                        | 26      | 0        | 0          | 0                | 0                     | 0                   | 0                           | 13                             | 1,556    |
| Total       | 1,464               | 1,009                      | 5,633   | 108      | 537        | 70               | 34                    | 193                 | 228                         | 4,633                          | 13,309   |
| Average Age | 95.3                | ,<br>81.7                  | 73.3    | 55.4     | 50.6       | 51.6             | 52.2                  | 54.2                | 58.9                        | 62.0                           | 70.7     |

Table 12B: Disability Pensioners by State, Age Group and Conflict - March 2020

#### Queensland

|             | Second<br>World War | Korea,<br>Malaya &<br>FESR | Vietnam | Gulf War | East Timor | Afghan-<br>istan | War in Iraq<br>(2003) | Other<br>Operations | Peace-<br>keeping<br>Forces | Non-<br>operational<br>Service | All Wars |
|-------------|---------------------|----------------------------|---------|----------|------------|------------------|-----------------------|---------------------|-----------------------------|--------------------------------|----------|
| Under 25    | 0                   | 0                          | 0       | 0        | 0          | 0                | 0                     | 0                   | 0                           | 0                              | 0        |
| 25 to 29    | 0                   | 0                          | 0       | 0        | 0          | 0                | 0                     | 0                   | 0                           | 0                              | 0        |
| 30 to 34    | 0                   | 0                          | 0       | 0        | 0          | 0                | 0                     | 0                   | 0                           | 0                              | 0        |
| 35 to 39    | 0                   | 0                          | 0       | 0        | 91         | 12               | 9                     | 10                  | 1                           | 3                              | 116      |
| 40 to 44    | 0                   | 0                          | 0       | 0        | 353        | 16               | 8                     | 34                  | 13                          | 9                              | 390      |
| 45 to 49    | 0                   | 0                          | 0       | 40       | 442        | 39               | 26                    | 199                 | 62                          | 526                            | 1,197    |
| 50 to 54    | 0                   | 0                          | 0       | 49       | 398        | 36               | 30                    | 162                 | 136                         | 1,507                          | 2,163    |
| 55 to 59    | 0                   | 0                          | 0       | 47       | 338        | 29               | 23                    | 129                 | 140                         | 2,358                          | 2,957    |
| 60 to 64    | 0                   | 0                          | 8       | 36       | 170        | 15               | 12                    | 84                  | 141                         | 2,689                          | 3,076    |
| 65 to 69    | 0                   | 0                          | 924     | 24       | 89         | 6                | 7                     | 53                  | 115                         | 2,722                          | 3,890    |
| 70 to 74    | 0                   | 290                        | 5,927   | 7        | 39         | 0                | 2                     | 18                  | 65                          | 1,509                          | 7,589    |
| 75 to 79    | 0                   | 768                        | 1,992   | 1        | 2          | 0                | 0                     | 3                   | 27                          | 501                            | 2,853    |
| 80 to 84    | 0                   | 725                        | 759     | 0        | 0          | 0                | 0                     | 0                   | 7                           | 227                            | 1,456    |
| 85 to 89    | 0                   | 457                        | 245     | 0        | 0          | 0                | 0                     | 0                   | 2                           | 74                             | 678      |
| 90 or over  | 1,109               | 186                        | 62      | 0        | 0          | 0                | 0                     | 0                   | 2                           | 14                             | 1,298    |
| Total       | 1,109               | 2,426                      | 9,917   | 204      | 1,922      | 153              | 117                   | 692                 | 711                         | 12,139                         | 27,663   |
| Average Age | 95.3                | 80.9                       | 73.8    | 56.6     | 51.2       | 51.1             | 52.2                  | 53.8                | 60.1                        | 62.7                           | 67.9     |

Table 12B: Disability Pensioners by State, Age Group and Conflict - March 2020

#### **South Australia**

|             | Second<br>World War | Korea,<br>Malaya &<br>FESR | Vietnam | Gulf War | East Timor | Afghan-<br>istan | War in Iraq<br>(2003) | Other<br>Operations | Peace-<br>keeping<br>Forces | Non-<br>operational<br>Service | All Wars |
|-------------|---------------------|----------------------------|---------|----------|------------|------------------|-----------------------|---------------------|-----------------------------|--------------------------------|----------|
| Under 25    | 0                   | 0                          | 0       | 0        | 0          | 0                | 0                     | 0                   | 0                           | 0                              | 0        |
| 25 to 29    | 0                   | 0                          | 0       | 0        | 0          | 0                | 0                     | 0                   | 0                           | 0                              | 0        |
| 30 to 34    | 0                   | 0                          | 0       | 0        | 0          | 0                | 0                     | 0                   | 0                           | 0                              | 0        |
| 35 to 39    | 0                   | 0                          | 0       | 0        | 5          | 0                | 2                     | 2                   | 0                           | 1                              | 8        |
| 40 to 44    | 0                   | 0                          | 0       | 0        | 28         | 2                | 2                     | 1                   | 1                           | 1                              | 33       |
| 45 to 49    | 0                   | 0                          | 0       | 4        | 33         | 3                | 6                     | 13                  | 6                           | 92                             | 150      |
| 50 to 54    | 0                   | 0                          | 0       | 11       | 36         | 4                | 4                     | 13                  | 19                          | 249                            | 321      |
| 55 to 59    | 0                   | 0                          | 0       | 4        | 26         | 2                | 5                     | 12                  | 8                           | 453                            | 505      |
| 60 to 64    | 0                   | 0                          | 2       | 5        | 16         | 2                | 0                     | 13                  | 6                           | 493                            | 531      |
| 65 to 69    | 0                   | 0                          | 313     | 6        | 10         | 2                | 0                     | 10                  | 11                          | 519                            | 866      |
| 70 to 74    | 0                   | 90                         | 1,806   | 0        | 2          | 0                | 0                     | 1                   | 9                           | 212                            | 2,058    |
| 75 to 79    | 0                   | 167                        | 429     | 0        | 1          | 0                | 0                     | 0                   | 7                           | 63                             | 575      |
| 80 to 84    | 0                   | 99                         | 109     | 0        | 1          | 0                | 0                     | 1                   | 2                           | 37                             | 217      |
| 85 to 89    | 0                   | 63                         | 34      | 0        | 0          | 0                | 0                     | 0                   | 1                           | 12                             | 99       |
| 90 or over  | 441                 | 36                         | 12      | 0        | 0          | 0                | 0                     | 0                   | 2                           | 4                              | 471      |
| Total       | 441                 | 455                        | 2,705   | 30       | 158        | 15               | 19                    | 66                  | 72                          | 2,136                          | 5,834    |
| Average Age | 95.4                | 79.7                       | 73.0    | 56.6     | 52.1       | 54.0             | 48.6                  | 56.3                | 62.7                        | 62.3                           | 70.1     |

Table 12B: Disability Pensioners by State, Age Group and Conflict - March 2020

#### Western Australia

|             | Second<br>World War | Korea,<br>Malaya &<br>FESR | Vietnam | Gulf War | East Timor | Afghan-<br>istan | War in Iraq<br>(2003) | Other<br>Operations | keeping<br>Forces | Non-<br>operational<br>Service | All Wars |
|-------------|---------------------|----------------------------|---------|----------|------------|------------------|-----------------------|---------------------|-------------------|--------------------------------|----------|
| Under 25    | 0                   | 0                          | 0       | 0        | 0          | 0                | 0                     | 0                   | 0                 | 0                              | 0        |
| 25 to 29    | 0                   | 0                          | 0       | 0        | 0          | 0                | 0                     | 0                   | 0                 | 0                              | 0        |
| 30 to 34    | 0                   | 0                          | 0       | 0        | 0          | 0                | 0                     | 0                   | 0                 | 0                              | 0        |
| 35 to 39    | 0                   | 0                          | 0       | 0        | 17         | 8                | 2                     | 3                   | 0                 | 0                              | 26       |
| 40 to 44    | 0                   | 0                          | 0       | 3        | 70         | 25               | 9                     | 8                   | 0                 | 3                              | 96       |
| 45 to 49    | 0                   | 0                          | 0       | 12       | 87         | 39               | 11                    | 34                  | 12                | 164                            | 310      |
| 50 to 54    | 0                   | 0                          | 0       | 34       | 91         | 41               | 12                    | 40                  | 36                | 527                            | 723      |
| 55 to 59    | 0                   | 0                          | 0       | 26       | 45         | 24               | 11                    | 27                  | 32                | 664                            | 785      |
| 60 to 64    | 0                   | 0                          | 1       | 13       | 29         | 19               | 5                     | 19                  | 18                | 793                            | 880      |
| 65 to 69    | 0                   | 0                          | 306     | 6        | 9          | 3                | 1                     | 9                   | 16                | 650                            | 992      |
| 70 to 74    | 0                   | 123                        | 2,206   | 0        | 4          | 0                | 0                     | 1                   | 11                | 332                            | 2,585    |
| 75 to 79    | 0                   | 300                        | 639     | 0        | 2          | 0                | 0                     | 0                   | 6                 | 123                            | 897      |
| 80 to 84    | 0                   | 212                        | 217     | 0        | 0          | 0                | 0                     | 0                   | 1                 | 65                             | 409      |
| 85 to 89    | 0                   | 160                        | 60      | 0        | 0          | 0                | 0                     | 0                   | 1                 | 30                             | 221      |
| 90 or over  | 463                 | 69                         | 13      | 0        | 0          | 0                | 0                     | 0                   | 0                 | 7                              | 520      |
| Total       | 463                 | 864                        | 3,442   | 94       | 354        | 159              | 51                    | 141                 | 133               | 3,358                          | 8,444    |
| Average Age | 95.3                | 80.6                       | 73.5    | 54.8     | 50.4       | 50.8             | 50.8                  | 53.4                | 59.3              | 61.9                           | 68.8     |

Table 12B: Disability Pensioners by State, Age Group and Conflict - March 2020

## Tasmania

|             | Second<br>World War | Korea,<br>Malaya &<br>FESR | Vietnam | Gulf War | East Timor | Afghan-<br>istan | War in Iraq<br>(2003) | Other<br>Operations | Peace-<br>keeping<br>Forces | Non-<br>operational<br>Service | All Wars |
|-------------|---------------------|----------------------------|---------|----------|------------|------------------|-----------------------|---------------------|-----------------------------|--------------------------------|----------|
| Under 25    | 0                   | 0                          | 0       | 0        | 0          | 0                | 0                     | 0                   | 0                           | 0                              | 0        |
| 25 to 29    | 0                   | 0                          | 0       | 0        | 0          | 0                | 0                     | 0                   | 0                           | 0                              | 0        |
| 30 to 34    | 0                   | 0                          | 0       | 0        | 0          | 0                | 0                     | 0                   | 0                           | 0                              | 0        |
| 35 to 39    | 0                   | 0                          | 0       | 0        | 8          | 2                | 1                     | 1                   | 0                           | 0                              | 12       |
| 40 to 44    | 0                   | 0                          | 0       | 0        | 25         | 7                | 1                     | 2                   | 3                           | 3                              | 35       |
| 45 to 49    | 0                   | 0                          | 0       | 11       | 26         | 5                | 3                     | 11                  | 5                           | 46                             | 93       |
| 50 to 54    | 0                   | 0                          | 0       | 7        | 24         | 4                | 2                     | 13                  | 3                           | 144                            | 188      |
| 55 to 59    | 0                   | 0                          | 0       | 5        | 29         | 4                | 2                     | 12                  | 9                           | 217                            | 268      |
| 60 to 64    | 0                   | 0                          | 4       | 5        | 8          | 1                | 1                     | 3                   | 6                           | 206                            | 230      |
| 65 to 69    | 0                   | 0                          | 117     | 0        | 7          | 0                | 0                     | 5                   | 7                           | 248                            | 384      |
| 70 to 74    | 0                   | 35                         | 709     | 0        | 5          | 1                | 0                     | 1                   | 7                           | 97                             | 832      |
| 75 to 79    | 0                   | 76                         | 187     | 0        | 0          | 0                | 0                     | 1                   | 4                           | 21                             | 245      |
| 80 to 84    | 0                   | 58                         | 39      | 0        | 0          | 0                | 0                     | 0                   | 1                           | 12                             | 95       |
| 85 to 89    | 0                   | 48                         | 16      | 0        | 0          | 0                | 0                     | 0                   | 1                           | 3                              | 59       |
| 90 or over  | 153                 | 17                         | 2       | 0        | 0          | 0                | 0                     | 0                   | 0                           | 1                              | 166      |
| Total       | 153                 | 234                        | 1,074   | 28       | 132        | 24               | 10                    | 49                  | 46                          | 998                            | 2,607    |
| Average Age | 95.5                | 80.9                       | 73.1    | 52.8     | 51.4       | 48.8             | 50.0                  | 54.7                | 62.0                        | 61.6                           | 68.7     |

Table 12B: Disability Pensioners by State, Age Group and Conflict - March 2020

# **Northern Territory**

|             | Second<br>World War | Korea,<br>Malaya &<br>FESR | Vietnam | Gulf War | East Timor | Afghan-<br>istan |      | Other<br>Operations | Peace-<br>keeping<br>Forces | Non-<br>operational<br>Service | All Wars |
|-------------|---------------------|----------------------------|---------|----------|------------|------------------|------|---------------------|-----------------------------|--------------------------------|----------|
| Under 25    | 0                   | 0                          | 0       | 0        | 0          | 0                | 0    | 0                   | 0                           | 0                              | 0        |
| 25 to 29    | 0                   | 0                          | 0       | 0        | 0          | 0                | 0    | 0                   | 0                           | 0                              | 0        |
| 30 to 34    | 0                   | 0                          | 0       | 0        | 0          | 0                | 0    | 0                   | 0                           | 0                              | 0        |
| 35 to 39    | 0                   | 0                          | 0       | 0        | 5          | 0                | 0    | 0                   | 0                           | 0                              | 5        |
| 40 to 44    | 0                   | 0                          | 0       | 0        | 13         | 0                | 0    | 0                   | 0                           | 1                              | 14       |
| 45 to 49    | 0                   | 0                          | 0       | 2        | 14         | 4                | 1    | 6                   | 3                           | 31                             | 56       |
| 50 to 54    | 0                   | 0                          | 0       | 1        | 16         | 1                | 0    | 4                   | 4                           | 69                             | 91       |
| 55 to 59    | 0                   | 0                          | 0       | 5        | 10         | 2                | 0    | 1                   | 4                           | 96                             | 115      |
| 60 to 64    | 0                   | 0                          | 1       | 1        | 7          | 1                | 1    | 1                   | 5                           | 79                             | 96       |
| 65 to 69    | 0                   | 0                          | 14      | 0        | 2          | 0                | 1    | 0                   | 2                           | 72                             | 91       |
| 70 to 74    | 0                   | 4                          | 97      | 0        | 1          | 0                | 0    | 0                   | 3                           | 29                             | 131      |
| 75 to 79    | 0                   | 13                         | 25      | 0        | 0          | 0                | 0    | 0                   | 1                           | 8                              | 40       |
| 80 to 84    | 0                   | 5                          | 4       | 0        | 0          | 0                | 0    | 0                   | 0                           | 1                              | 9        |
| 85 to 89    | 0                   | 4                          | 3       | 0        | 0          | 0                | 0    | 0                   | 0                           | 3                              | 10       |
| 90 or over  | 7                   | 1                          | 0       | 0        | 0          | 0                | 0    | 0                   | 0                           | 0                              | 8        |
| Total       | 7                   | 27                         | 144     | 9        | 68         | 8                | 3    | 12                  | 22                          | 389                            | 666      |
| Average Age | 95.9                | 79.1                       | 72.9    | 55.4     | 50.4       | 52.4             | 58.7 | 51.3                | 59.8                        | 60.0                           | 62.5     |

Table 12B: Disability Pensioners by State, Age Group and Conflict - March 2020

**Australian Capital Territory** 

|             | Second<br>World War | Korea,<br>Malaya &<br>FESR | Vietnam | Gulf War | East Timor | Afghan-<br>istan | War in Iraq<br>(2003) | Other<br>Operations | Peace-<br>keeping<br>Forces | Non-<br>operational<br>Service | All Wars |
|-------------|---------------------|----------------------------|---------|----------|------------|------------------|-----------------------|---------------------|-----------------------------|--------------------------------|----------|
| Under 25    | 0                   | 0                          | 0       | 0        | 0          | 0                | 0                     | 0                   | 0                           | 0                              | 0        |
| 25 to 29    | 0                   | 0                          | 0       | 0        | 0          | 0                | 0                     | 0                   | 0                           | 0                              | 0        |
| 30 to 34    | 0                   | 0                          | 0       | 0        | 0          | 0                | 0                     | 0                   | 0                           | 0                              | 0        |
| 35 to 39    | 0                   | 0                          | 0       | 0        | 5          | 0                | 0                     | 1                   | 0                           | 0                              | 5        |
| 40 to 44    | 0                   | 0                          | 0       | 1        | 16         | 4                | 0                     | 3                   | 3                           | 1                              | 24       |
| 45 to 49    | 0                   | 0                          | 0       | 3        | 44         | 10               | 2                     | 14                  | 8                           | 66                             | 133      |
| 50 to 54    | 0                   | 0                          | 0       | 8        | 40         | 10               | 3                     | 18                  | 15                          | 188                            | 263      |
| 55 to 59    | 0                   | 0                          | 0       | 12       | 31         | 11               | 3                     | 18                  | 16                          | 303                            | 379      |
| 60 to 64    | 0                   | 0                          | 0       | 11       | 18         | 4                | 3                     | 14                  | 11                          | 274                            | 324      |
| 65 to 69    | 0                   | 0                          | 41      | 3        | 8          | 0                | 2                     | 7                   | 14                          | 210                            | 278      |
| 70 to 74    | 0                   | 26                         | 332     | 1        | 5          | 0                | 0                     | 2                   | 11                          | 137                            | 488      |
| 75 to 79    | 0                   | 59                         | 158     | 0        | 1          | 0                | 0                     | 2                   | 8                           | 91                             | 276      |
| 80 to 84    | 0                   | 80                         | 102     | 0        | 0          | 0                | 0                     | 0                   | 3                           | 34                             | 173      |
| 85 to 89    | 0                   | 48                         | 47      | 0        | 0          | 0                | 0                     | 0                   | 0                           | 24                             | 107      |
| 90 or over  | 100                 | 24                         | 16      | 0        | 0          | 0                | 0                     | 0                   | 0                           | 8                              | 128      |
| Total       | 100                 | 237                        | 696     | 39       | 168        | 39               | 13                    | 79                  | 89                          | 1,336                          | 2,578    |
| Average Age | 95.2                | 81.9                       | 75.9    | 57.7     | 52.9       | 52.2             | 57.6                  | 55.8                | 61.6                        | 62.8                           | 67.4     |

Table 12B: Disability Pensioners by State, Age Group and Conflict - March 2020

## Overseas

|             | Second<br>World War | Korea,<br>Malaya &<br>FESR | Vietnam | Gulf War | East Timor | Afghan-<br>istan | War in Iraq<br>(2003) | Other<br>Operations | Peace-<br>keeping<br>Forces | Non-<br>operational<br>Service | All Wars |
|-------------|---------------------|----------------------------|---------|----------|------------|------------------|-----------------------|---------------------|-----------------------------|--------------------------------|----------|
| Under 25    | 0                   | 0                          | 0       | 0        | 0          | 0                | 0                     | 0                   | 0                           | 0                              | 0        |
| 25 to 29    | 0                   | 0                          | 0       | 0        | 0          | 0                | 0                     | 0                   | 0                           | 0                              | 0        |
| 30 to 34    | 0                   | 0                          | 0       | 0        | 0          | 0                | 0                     | 0                   | 0                           | 0                              | 0        |
| 35 to 39    | 0                   | 0                          | 0       | 0        | 6          | 1                | 0                     | 0                   | 0                           | 0                              | 6        |
| 40 to 44    | 0                   | 0                          | 0       | 0        | 8          | 1                | 0                     | 1                   | 1                           | 0                              | 9        |
| 45 to 49    | 0                   | 0                          | 0       | 0        | 20         | 4                | 1                     | 7                   | 1                           | 20                             | 46       |
| 50 to 54    | 0                   | 0                          | 0       | 3        | 5          | 3                | 2                     | 8                   | 3                           | 56                             | 75       |
| 55 to 59    | 0                   | 0                          | 0       | 4        | 2          | 1                | 3                     | 5                   | 5                           | 68                             | 85       |
| 60 to 64    | 0                   | 0                          | 0       | 1        | 9          | 2                | 2                     | 3                   | 4                           | 68                             | 84       |
| 65 to 69    | 0                   | 0                          | 26      | 1        | 2          | 1                | 1                     | 3                   | 3                           | 58                             | 91       |
| 70 to 74    | 0                   | 9                          | 172     | 0        | 0          | 0                | 0                     | 0                   | 1                           | 33                             | 207      |
| 75 to 79    | 0                   | 12                         | 60      | 0        | 0          | 0                | 0                     | 0                   | 1                           | 10                             | 73       |
| 80 to 84    | 0                   | 10                         | 15      | 0        | 0          | 0                | 0                     | 0                   | 0                           | 4                              | 26       |
| 85 to 89    | 0                   | 8                          | 2       | 0        | 0          | 0                | 0                     | 0                   | 0                           | 0                              | 10       |
| 90 or over  | 29                  | 9                          | 4       | 0        | 0          | 0                | 0                     | 0                   | 0                           | 2                              | 40       |
| Total       | 29                  | 48                         | 279     | 9        | 52         | 13               | 9                     | 27                  | 19                          | 319                            | 752      |
| Average Age | 95.6                | 81.6                       | 73.5    | 57.1     | 49.7       | 51.3             | 56.4                  | 54.3                | 59.5                        | 61.1                           | 66.6     |

Table 13: War Widow Pensioners by Age Group and State - March 2020

|             | NSW    | VIC    | QLD    | SA    | WA    | TAS   | NT   | ACT  | O'seas | Total  |
|-------------|--------|--------|--------|-------|-------|-------|------|------|--------|--------|
| Under 25    | 0      | 0      | 0      | 0     | 0     | 0     | 0    | 0    | 0      | 0      |
| 25 to 29    | 0      | 0      | 0      | 0     | 0     | 0     | 0    | 0    | 1      | 1      |
| 30 to 34    | 1      | 2      | 4      | 0     | 1     | 0     | 0    | 0    | 4      | 12     |
| 35 to 39    | 8      | 1      | 4      | 0     | 2     | 3     | 0    | 0    | 7      | 25     |
| 40 to 44    | 5      | 2      | 17     | 5     | 3     | 1     | 0    | 1    | 6      | 40     |
| 45 to 49    | 17     | 7      | 33     | 4     | 8     | 3     | 1    | 3    | 13     | 89     |
| 50 to 54    | 52     | 30     | 67     | 12    | 24    | 3     | 0    | 3    | 14     | 205    |
| 55 to 59    | 110    | 62     | 124    | 38    | 46    | 17    | 4    | 17   | 15     | 433    |
| 60 to 64    | 267    | 150    | 297    | 73    | 89    | 33    | 8    | 16   | 18     | 951    |
| 65 to 69    | 654    | 359    | 708    | 200   | 228   | 87    | 12   | 49   | 28     | 2,325  |
| 70 to 74    | 1,067  | 693    | 1,176  | 320   | 336   | 127   | 23   | 83   | 29     | 3,854  |
| 75 to 79    | 1,176  | 570    | 1,142  | 250   | 316   | 114   | 26   | 80   | 31     | 3,705  |
| 80 to 84    | 1,713  | 926    | 1,384  | 299   | 466   | 162   | 10   | 115  | 35     | 5,110  |
| 85 to 89    | 3,335  | 2,044  | 2,042  | 590   | 657   | 319   | 19   | 166  | 30     | 9,202  |
| 90 or over  | 8,790  | 5,908  | 4,739  | 2,043 | 1,763 | 580   | 17   | 310  | 62     | 24,212 |
| Unknown     | 0      | 0      | 0      | 0     | 0     | 0     | 0    | 0    | 0      | 0      |
| Total       | 17,195 | 10,754 | 11,737 | 3,834 | 3,939 | 1,449 | 120  | 843  | 293    | 50,164 |
| Average Age | 86.9   | 87.5   | 84.1   | 86.5  | 85.0  | 84.6  | 77.5 | 83.9 | 73.9   | 86.0   |

Table 14: War Widow Pensioners by Conflict and State - March 2020

|                         | NSW    | VIC    | QLD    | SA    | WA    | TAS   | NT  | ACT | O'seas | Total  |
|-------------------------|--------|--------|--------|-------|-------|-------|-----|-----|--------|--------|
| First World War         | 11     | 6      | 11     | 4     | 2     | 2     | 0   | 0   | 1      | 37     |
| Second World War        | 13,452 | 8,791  | 7,707  | 2,951 | 2,677 | 1,060 | 52  | 469 | 154    | 37,313 |
| Korea, Malaya & FESR    | 1,848  | 847    | 1,599  | 293   | 570   | 158   | 25  | 160 | 53     | 5,553  |
| Vietnam                 | 2,171  | 1,256  | 2,539  | 614   | 747   | 234   | 43  | 231 | 100    | 7,935  |
| Gulf War                | 8      | 4      | 5      | 2     | 4     | 0     | 0   | 5   | 0      | 28     |
| East Timor              | 19     | 5      | 28     | 4     | 3     | 4     | 0   | 3   | 0      | 66     |
| Afghanistan             | 6      | 2      | 2      | 0     | 3     | 0     | 0   | 0   | 0      | 13     |
| War in Iraq (2003)      | 1      | 2      | 1      | 1     | 0     | 0     | 0   | 0   | 0      | 5      |
| Other Operations        | 13     | 1      | 20     | 2     | 2     | 1     | 0   | 1   | 0      | 40     |
| Peacekeeping Forces     | 28     | 19     | 33     | 5     | 2     | 2     | 1   | 8   | 0      | 98     |
| Non-operational Service | 378    | 158    | 471    | 77    | 151   | 35    | 6   | 57  | 11     | 1,344  |
| All Wars and Conflicts  | 17,195 | 10,754 | 11,737 | 3,834 | 3,939 | 1,449 | 120 | 843 | 293    | 50,164 |

Table 15: Widows Receiving Income Support Supplement by Rate and State - March 2020

|                    | NSW      | VIC      | QLD      | SA       | WA       | TAS      | NT       | ACT      | O'seas   | Total    |
|--------------------|----------|----------|----------|----------|----------|----------|----------|----------|----------|----------|
| Less than \$280.80 | 1,320    | 791      | 1,333    | 319      | 389      | 126      | 12       | 70       | 12       | 4,372    |
| \$280.80           | 10,640   | 6,621    | 7,413    | 2,583    | 2,423    | 1,031    | 55       | 207      | 45       | 31,018   |
| More than \$280.80 | 71       | 8        | 22       | 0        | 7        | 2        | 1        | 2        | 1        | 114      |
| Total              | 12,031   | 7,420    | 8,768    | 2,902    | 2,819    | 1,159    | 68       | 279      | 58       | 35,504   |
| Average Payment    | \$273.69 | \$271.99 | \$268.50 | \$270.92 | \$269.59 | \$272.29 | \$269.34 | \$253.73 | \$259.28 | \$271.27 |

Table 16: Orphan Pensioners by Age Group and State - March 2020

|             | NSW  | VIC  | QLD  | SA   | WA   | TAS  | NT  | ACT  | O'seas | Total |
|-------------|------|------|------|------|------|------|-----|------|--------|-------|
| Under 10    | 5    | 0    | 7    | 1    | 2    | 3    | 1   | 1    | 2      | 22    |
| 10 to 14    | 16   | 2    | 19   | 5    | 2    | 3    | 1   | 4    | 0      | 52    |
| 15 to 19    | 20   | 10   | 10   | 5    | 6    | 1    | 0   | 2    | 3      | 57    |
| 20 to 24    | 3    | 0    | 1    | 0    | 1    | 0    | 0   | 0    | 0      | 5     |
| 25 to 29    | 0    | 0    | 0    | 0    | 0    | 0    | 0   | 0    | 0      | 0     |
| Total       | 44   | 12   | 37   | 11   | 11   | 7    | 2   | 7    | 5      | 136   |
| Average Age | 13.9 | 16.7 | 12.4 | 13.8 | 13.9 | 10.0 | 9.5 | 13.6 | 12.0   | 13.0  |

Table 17: Orphan Pensioners by Conflict and State - March 2020

|                         | NSW | VIC | QLD | SA | WA | TAS | NT | ACT | O'seas | Total |
|-------------------------|-----|-----|-----|----|----|-----|----|-----|--------|-------|
| Second World War        | 4   | 3   | 1   | 0  | 0  | 0   | 0  | 0   | 0      | 8     |
| Korea, Malaya & FESR    | 2   | 0   | 1   | 0  | 0  | 0   | 0  | 1   | 2      | 6     |
| Vietnam                 | 4   | 2   | 16  | 4  | 1  | 0   | 2  | 4   | 5      | 38    |
| Gulf War                | 2   | 1   | 0   | 0  | 1  | 0   | 0  | 3   | 0      | 7     |
| East Timor              | 13  | 0   | 5   | 1  | 1  | 5   | 0  | 0   | 0      | 25    |
| Afghanistan             | 2   | 0   | 0   | 0  | 4  | 0   | 0  | 0   | 0      | 6     |
| War in Iraq (2003)      | 1   | 0   | 0   | 0  | 0  | 0   | 0  | 0   | 0      | 1     |
| Other Operations        | 4   | 1   | 10  | 2  | 2  | 2   | 0  | 0   | 0      | 21    |
| Peacekeeping Forces     | 0   | 0   | 2   | 0  | 0  | 0   | 0  | 0   | 0      | 2     |
| Non-operational Service | 14  | 5   | 6   | 4  | 2  | 0   | 0  | 0   | 0      | 31    |
| All Wars and Conflicts  | 44  | 12  | 37  | 11 | 11 | 7   | 2  | 7   | 5      | 136   |

Table 18: Disability Pensioners on Service Pension by Rate and State - March 2020

|                    |              | NSW   | VIC   | QLD    | SA    | WA    | TAS   | NT  | ACT | O'seas | Total  |
|--------------------|--------------|-------|-------|--------|-------|-------|-------|-----|-----|--------|--------|
| General Rate       | 010          | 151   | 140   | 193    | 75    | 87    | 25    | 6   | 13  | 2      | 692    |
|                    | 015          | 1     | 5     | 0      | 1     | 1     | 0     | 0   | 0   | 0      | 8      |
|                    | 020          | 211   | 140   | 231    | 70    | 96    | 35    | 4   | 22  | 4      | 813    |
|                    | 025          | 2     | 1     | 1      | 1     | 1     | 0     | 0   | 0   | 0      | 6      |
|                    | 030          | 214   | 170   | 311    | 92    | 122   | 41    | 3   | 24  | 9      | 986    |
|                    | 035          | 0     | 1     | 0      | 0     | 1     | 0     | 0   | 0   | 0      | 2      |
|                    | 040          | 338   | 202   | 425    | 113   | 128   | 62    | 6   | 22  | 5      | 1,301  |
|                    | 045          | 0     | 0     | 0      | 0     | 0     | 0     | 0   | 0   | 0      | 0      |
|                    | 050          | 219   | 207   | 287    | 82    | 98    | 47    | 2   | 18  | 4      | 964    |
|                    | 055          | 0     | 0     | 0      | 0     | 0     | 0     | 0   | 0   | 0      | 0      |
|                    | 060          | 282   | 217   | 349    | 92    | 113   | 35    | 5   | 19  | 1      | 1,113  |
|                    | 065          | 0     | 0     | 0      | 0     | 0     | 0     | 0   | 0   | 0      | 0      |
|                    | 070          | 197   | 137   | 264    | 61    | 64    | 19    | 4   | 17  | 1      | 764    |
|                    | 075          | 0     | 0     | 0      | 0     | 0     | 0     | 0   | 0   | 0      | 0      |
|                    | 080          | 268   | 194   | 269    | 80    | 94    | 36    | 5   | 21  | 3      | 970    |
|                    | 085          | 0     | 0     | 0      | 0     | 0     | 0     | 0   | 0   | 0      | 0      |
|                    | 090          | 276   | 157   | 373    | 85    | 123   | 44    | 8   | 11  | 4      | 1,081  |
|                    | 095          | 0     | 0     | 0      | 0     | 0     | 0     | 0   | 0   | 0      | 0      |
|                    | 100          | 849   | 558   | 933    | 224   | 316   | 114   | 13  | 51  | 17     | 3,075  |
|                    | EDA          | 828   | 593   | 907    | 162   | 131   | 49    | 7   | 21  | 8      | 2,706  |
|                    | Total        | 3,836 | 2,722 | 4,543  | 1,138 | 1,375 | 507   | 63  | 239 | 58     | 14,481 |
| Intermediate       | Intermediate | 68    | 37    | 76     | 21    | 18    | 4     | 2   | 3   | 2      | 231    |
|                    | Total        | 68    | 37    | 76     | 21    | 18    | 4     | 2   | 3   | 2      | 231    |
| Special Rate       | Blind        | 24    | 15    | 20     | 2     | 7     | 2     | 0   | 3   | 0      | 73     |
|                    | TPI          | 4,844 | 2,829 | 6,108  | 1,710 | 2,163 | 706   | 62  | 177 | 114    | 18,713 |
|                    | TTI          | 0     | 0     | 2      | 1     | 0     | 1     | 0   | 0   | 0      | 4      |
|                    | Total        | 4,868 | 2,844 | 6,130  | 1,713 | 2,170 | 709   | 62  | 180 | 114    | 18,790 |
| <b>Grand Total</b> |              | 8,772 | 5,603 | 10,749 | 2,872 | 3,563 | 1,220 | 127 | 422 | 174    | 33,502 |

Table 19: Disability Pensioners on Service Pension by Rate and Conflict - March 2020

|          |         | Second<br>World War | korea,<br>Malaya &<br>FESR | Vietnam | Gulf War | East Timor | Afghan-<br>istan | War in Iraq<br>(2003) | Other<br>Operations | Peace-<br>keeping<br>Forces | Non-<br>operational<br>Service | All Wars |
|----------|---------|---------------------|----------------------------|---------|----------|------------|------------------|-----------------------|---------------------|-----------------------------|--------------------------------|----------|
| General  | 010     | 108                 | 163                        | 353     | 2        | 9          | 0                | 0                     | 3                   | 2                           | 93                             | 692      |
| Rate     | 015     | 7                   | 1                          | 0       | 0        | 0          | 0                | 0                     | 0                   | 0                           | 0                              | 8        |
|          | 020     | 126                 | 238                        | 431     | 0        | 4          | 1                | 3                     | 1                   | 2                           | 73                             | 813      |
|          | 025     | 3                   | 2                          | 1       | 0        | 0          | 0                | 0                     | 0                   | 0                           | 0                              | 6        |
|          | 030     | 159                 | 292                        | 518     | 1        | 7          | 0                | 0                     | 3                   | 2                           | 95                             | 986      |
|          | 035     | 2                   | 0                          | 0       | 0        | 0          | 0                | 0                     | 0                   | 0                           | 0                              | 2        |
|          | 040     | 209                 | 420                        | 682     | 4        | 20         | 2                | 0                     | 8                   | 4                           | 93                             | 1,301    |
|          | 045     | 0                   | 0                          | 0       | 0        | 0          | 0                | 0                     | 0                   | 0                           | 0                              | 0        |
|          | 050     | 186                 | 266                        | 530     | 3        | 8          | 1                | 1                     | 4                   | 6                           | 55                             | 964      |
|          | 055     | 0                   | 0                          | 0       | 0        | 0          | 0                | 0                     | 0                   | 0                           | 0                              | 0        |
|          | 060     | 168                 | 277                        | 698     | 5        | 13         | 0                | 0                     | 3                   | 6                           | 53                             | 1,113    |
|          | 065     | 0                   | 0                          | 0       | 0        | 0          | 0                | 0                     | 0                   | 0                           | 0                              | 0        |
|          | 070     | 135                 | 203                        | 454     | 4        | 5          | 0                | 1                     | 3                   | 3                           | 32                             | 764      |
|          | 075     | 0                   | 0                          | 0       | 0        | 0          | 0                | 0                     | 0                   | 0                           | 0                              | 0        |
|          | 080     | 155                 | 258                        | 595     | 3        | 9          | 2                | 0                     | 6                   | 6                           | 44                             | 970      |
|          | 085     | 0                   | 0                          | 0       | 0        | 0          | 0                | 0                     | 0                   | 0                           | 0                              | 0        |
|          | 090     | 169                 | 274                        | 695     | 7        | 11         | 1                | 4                     | 6                   | 8                           | 28                             | 1,081    |
|          | 095     | 0                   | 0                          | 0       | 0        | 0          | 0                | 0                     | 0                   | 0                           | 0                              | 0        |
|          | 100     | 485                 | 891                        | 1,959   | 16       | 48         | 6                | 0                     | 22                  | 30                          | 68                             | 3,075    |
|          | EDA     | 734                 | 1,113                      | 1,282   | 1        | 8          | 0                | 0                     | 3                   | 4                           | 7                              | 2,706    |
|          | Total   | 2,646               | 4,398                      | 8,198   | 46       | 142        | 13               | 9                     | 62                  | 73                          | 641                            | 14,481   |
| Inter-   | Inter-  |                     |                            |         |          |            |                  |                       |                     |                             |                                |          |
| mediate  | mediate | 9                   | 34                         | 184     | 0        | 6          | 0                | 0                     | 0                   | 4                           | 13                             | 231      |
|          | Total   | 9                   | 34                         | 184     | 0        | 6          | 0                | 0                     | 0                   | 4                           | 13                             | 231      |
| Special  | Blind   | 45                  | 18                         | 16      | 0        | 0          | 0                | 0                     | 0                   | 0                           | 0                              | 73       |
| Rate     | TPI     | 129                 | 1,410                      | 16,825  | 85       | 541        | 42               | 26                    | 281                 | 224                         | 267                            | 18,713   |
|          | TTI     | 0                   | 0                          | 0       | 1        | 3          | 0                | 0                     | 0                   | 1                           | 0                              | 4        |
|          | Total   | 174                 | 1,428                      | 16,841  | 86       | 544        | 42               | 26                    | 281                 | 225                         | 267                            | 18,790   |
| Grand To | tal     | 2,829               | 5,860                      | 25,223  | 132      | 692        | 55               | 35                    | 343                 | 302                         | 921                            | 33,502   |

- 46 -

Table 20: Disability Pensioners on Service Pension by Conflict, Rate Group and State - March 2020

|                 |                | NSW   | VIC   | QLD   | SA    | WA    | TAS | NT | ACT | O'seas | Total  |
|-----------------|----------------|-------|-------|-------|-------|-------|-----|----|-----|--------|--------|
| Second World    | General Rate - |       |       |       |       |       |     |    |     |        |        |
| War             | 10-45%         | 177   | 127   | 121   | 79    | 74    | 25  | 0  | 9   | 2      | 614    |
|                 | General Rate - |       |       |       |       |       |     |    |     |        |        |
|                 | 50-95%         | 281   | 192   | 170   | 68    | 66    | 28  | 1  | 5   | 2      | 813    |
|                 | General Rate - |       |       |       |       |       |     |    |     |        |        |
|                 | 100%           | 159   | 118   | 98    | 31    | 45    | 25  | 0  | 8   | 1      | 485    |
|                 | General Rate - |       |       |       |       |       |     |    |     |        |        |
|                 | EDA            | 279   | 197   | 162   | 52    | 26    | 12  | 2  | 4   | 0      | 734    |
|                 | Intermediate   | 2     | 5     | 1     | 0     | 0     | 0   | 0  | 1   | 0      | 9      |
|                 | Special Rate   | 59    | 31    | 32    | 10    | 19    | 18  | 0  | 4   | 1      | 174    |
|                 | Total          | 957   | 670   | 584   | 240   | 230   | 108 | 3  | 31  | 6      | 2,829  |
| Korea, Malaya 8 | General Rate - |       |       |       |       |       |     |    |     |        |        |
| FESR            | 10-45%         | 270   | 161   | 361   | 83    | 158   | 49  | 5  | 27  | 2      | 1,116  |
|                 | General Rate - |       |       |       |       |       |     |    |     |        |        |
|                 | 50-95%         | 330   | 184   | 442   | 79    | 151   | 60  | 6  | 24  | 2      | 1,278  |
|                 | General Rate - |       |       |       |       |       |     |    |     |        |        |
|                 | 100%           | 267   | 110   | 277   | 64    | 119   | 32  | 3  | 15  | 4      | 891    |
|                 | General Rate - |       |       |       |       |       |     |    |     |        |        |
|                 | EDA            | 367   | 185   | 393   | 60    | 69    | 24  | 1  | 8   | 6      | 1,113  |
|                 | Intermediate   | 11    | 3     | 11    | 5     | 3     | 1   | 0  | 0   | 0      | 34     |
|                 | Special Rate   | 376   | 137   | 512   | 112   | 217   | 38  | 6  | 25  | 5      | 1,428  |
|                 | Total          | 1,621 | 780   | 1,996 | 403   | 717   | 204 | 21 | 99  | 19     | 5,860  |
| Vietnam         | General Rate - |       |       |       |       |       |     |    |     |        |        |
|                 | 10-45%         | 445   | 376   | 594   | 194   | 217   | 96  | 10 | 42  | 11     | 1,985  |
|                 | General Rate - |       |       |       |       |       |     |    |     |        |        |
|                 | 50-95%         | 675   | 565   | 949   | 271   | 313   | 116 | 19 | 55  | 9      | 2,972  |
|                 | General Rate - |       |       |       |       |       |     |    |     |        |        |
|                 | 100%           | 515   | 363   | 624   | 143   | 189   | 68  | 11 | 33  | 13     | 1,959  |
|                 | General Rate - |       |       |       |       |       |     |    |     |        |        |
|                 | EDA            | 305   | 283   | 504   | 76    | 67    | 21  | 4  | 15  | 7      | 1,282  |
|                 | Intermediate   | 56    | 28    | 64    | 16    | 12    | 2   | 2  | 2   | 2      | 184    |
|                 | Special Rate   | 4,371 | 2,604 | 5,371 | 1,594 | 1,963 | 625 | 53 | 161 | 99     | 16,841 |
|                 | Total          | 6,367 | 4,219 | 8,106 | 2,294 | 2,761 | 928 | 99 | 308 | 141    | 25,223 |

- 47 -

Table 20: Disability Pensioners on Service Pension by Conflict, Rate Group and State - March 2020

|             |                | NSW | VIC | QLD | SA | WA | TAS | NT | ACT | O'seas | Total |
|-------------|----------------|-----|-----|-----|----|----|-----|----|-----|--------|-------|
| Gulf War    | General Rate - |     |     |     |    |    |     |    |     |        |       |
|             | 10-45%         | 1   | 0   | 5   | 0  | 1  | 0   | 0  | 0   | 0      | 7     |
|             | General Rate - |     |     |     |    |    |     |    |     |        |       |
|             | 50-95%         | 8   | 2   | 8   | 0  | 3  | 0   | 0  | 1   | 0      | 22    |
|             | General Rate - |     |     |     |    |    |     |    |     |        |       |
|             | 100%           | 5   | 3   | 2   | 3  | 1  | 1   | 0  | 1   | 0      | 16    |
|             | General Rate - |     |     |     |    |    |     |    |     |        |       |
|             | EDA            | 0   | 0   | 1   | 0  | 0  | 0   | 0  | 0   | 0      | 1     |
|             | Intermediate   | 0   | 0   | 0   | 0  | 0  | 0   | 0  | 0   | 0      | 0     |
|             | Special Rate   | 30  | 10  | 24  | 5  | 12 | 3   | 0  | 0   | 2      | 86    |
|             | Total          | 44  | 15  | 40  | 8  | 17 | 4   | 0  | 2   | 2      | 132   |
| East Timor  | General Rate - |     |     |     |    |    |     |    |     |        |       |
|             | 10-45%         | 8   | 8   | 17  | 1  | 3  | 1   | 1  | 1   | 0      | 40    |
|             | General Rate - |     |     |     |    |    |     |    |     |        |       |
|             | 50-95%         | 8   | 8   | 25  | 2  | 3  | 0   | 0  | 0   | 0      | 46    |
|             | General Rate - |     |     |     |    |    |     |    |     |        |       |
|             | 100%           | 10  | 4   | 23  | 2  | 5  | 4   | 0  | 0   | 0      | 48    |
|             | General Rate - |     |     |     |    |    |     |    |     |        |       |
|             | EDA            | 2   | 0   | 6   | 0  | 0  | 0   | 0  | 0   | 0      | 8     |
|             | Intermediate   | 2   | 1   | 2   | 0  | 1  | 0   | 0  | 0   | 0      | 6     |
|             | Special Rate   | 109 | 55  | 301 | 25 | 28 | 18  | 2  | 2   | 4      | 544   |
|             | Total          | 139 | 76  | 374 | 30 | 40 | 23  | 3  | 3   | 4      | 692   |
| Afghanistan | General Rate - |     |     |     |    |    |     |    |     |        |       |
|             | 10-45%         | 3   | 0   | 0   | 0  | 0  | 0   | 0  | 0   | 0      | 3     |
|             | General Rate - |     |     |     |    |    |     |    |     |        |       |
|             | 50-95%         | 0   | 1   | 3   | 0  | 0  | 0   | 0  | 0   | 0      | 4     |
|             | General Rate - |     |     |     |    |    |     |    |     |        |       |
|             | 100%           | 3   | 1   | 1   | 0  | 0  | 1   | 0  | 0   | 0      | 6     |
|             | General Rate - |     |     |     |    |    |     |    |     |        |       |
|             | EDA            | 0   | 0   | 0   | 0  | 0  | 0   | 0  | 0   | 0      | 0     |
|             | Intermediate   | 0   | 0   | 0   | 0  | 0  | 0   | 0  | 0   | 0      | 0     |
|             | Special Rate   | 10  | 3   | 10  | 0  | 17 | 1   | 0  | 0   | 1      | 42    |
|             | Total          | 16  | 5   | 14  | 0  | 17 | 2   | 0  | 0   | 1      | 55    |

- 48 -

Table 20: Disability Pensioners on Service Pension by Conflict, Rate Group and State - March 2020

|              |                | NSW | VIC | QLD | SA | WA | TAS | NT | ACT | O'seas | Total |
|--------------|----------------|-----|-----|-----|----|----|-----|----|-----|--------|-------|
| War in Iraq  | General Rate - |     |     |     |    |    |     |    |     |        |       |
| (2003)       | 10-45%         | 1   | 0   | 1   | 0  | 0  | 0   | 0  | 1   | 0      | 3     |
| ( )          | General Rate - |     |     |     |    |    |     |    |     |        |       |
|              | 50-95%         | 0   | 0   | 6   | 0  | 0  | 0   | 0  | 0   | 0      | 6     |
|              | General Rate - |     |     |     |    |    |     |    |     |        |       |
|              | 100%           | 0   | 0   | 0   | 0  | 0  | 0   | 0  | 0   | 0      | 0     |
|              | General Rate - |     |     |     |    |    |     |    |     |        |       |
|              | EDA            | 0   | 0   | 0   | 0  | 0  | 0   | 0  | 0   | 0      | 0     |
|              | Intermediate   | 0   | 0   | 0   | 0  | 0  | 0   | 0  | 0   | 0      | 0     |
|              | Special Rate   | 5   | 1   | 13  | 2  | 4  | 1   | 0  | 0   | 0      | 26    |
|              | Total          | 6   | 1   | 20  | 2  | 4  | 1   | 0  | 1   | 0      | 35    |
| Other        | General Rate - |     |     |     |    |    |     |    |     |        |       |
| Operations   | 10-45%         | 5   | 3   | 6   | 0  | 0  | 0   | 0  | 1   | 0      | 15    |
| •            | General Rate - |     |     |     |    |    |     |    |     |        |       |
|              | 50-95%         | 5   | 2   | 13  | 1  | 0  | 1   | 0  | 0   | 0      | 22    |
|              | General Rate - |     |     |     |    |    |     |    |     |        |       |
|              | 100%           | 3   | 2   | 12  | 3  | 2  | 0   | 0  | 0   | 0      | 22    |
|              | General Rate - |     |     |     |    |    |     |    |     |        |       |
|              | EDA            | 0   | 0   | 3   | 0  | 0  | 0   | 0  | 0   | 0      | 3     |
|              | Intermediate   | 0   | 0   | 0   | 0  | 0  | 0   | 0  | 0   | 0      | 0     |
|              | Special Rate   | 60  | 28  | 134 | 15 | 27 | 8   | 0  | 4   | 5      | 281   |
|              | Total          | 73  | 35  | 168 | 19 | 29 | 9   | 0  | 5   | 5      | 343   |
| Peacekeeping | General Rate - |     |     |     |    |    |     |    |     |        |       |
| Forces       | 10-45%         | 4   | 0   | 5   | 0  | 1  | 0   | 0  | 0   | 0      | 10    |
|              | General Rate - |     |     |     |    |    |     |    |     |        |       |
|              | 50-95%         | 7   | 1   | 14  | 2  | 4  | 1   | 0  | 0   | 0      | 29    |
|              | General Rate - |     |     |     |    |    |     |    |     |        |       |
|              | 100%           | 4   | 3   | 20  | 0  | 0  | 1   | 0  | 1   | 1      | 30    |
|              | General Rate - |     |     |     |    |    |     |    |     |        |       |
|              | EDA            | 0   | 0   | 3   | 0  | 0  | 1   | 0  | 0   | 0      | 4     |
|              | Intermediate   | 1   | 1   | 1   | 0  | 0  | 1   | 0  | 0   | 0      | 4     |
|              | Special Rate   | 48  | 40  | 101 | 7  | 16 | 7   | 2  | 2   | 2      | 225   |
|              | Total          | 64  | 45  | 144 | 9  | 21 | 11  | 2  | 3   | 3      | 302   |

- 49 -

Table 20: Disability Pensioners on Service Pension by Conflict, Rate Group and State - March 2020

|                 |                | NSW   | VIC   | QLD    | SA    | WA    | TAS   | NT  | ACT | O'seas | Total  |
|-----------------|----------------|-------|-------|--------|-------|-------|-------|-----|-----|--------|--------|
| Non-operational | General Rate - |       |       |        |       |       |       |     |     |        |        |
| Service         | 10-45%         | 84    | 37    | 144    | 21    | 38    | 12    | 3   | 10  | 5      | 354    |
|                 | General Rate - |       |       |        |       |       |       |     |     |        |        |
|                 | 50-95%         | 67    | 16    | 80     | 16    | 20    | 1     | 2   | 9   | 1      | 212    |
|                 | General Rate - |       |       |        |       |       |       |     |     |        |        |
|                 | 100%           | 9     | 12    | 27     | 3     | 11    | 1     | 0   | 4   | 1      | 68     |
|                 | General Rate - |       |       |        |       |       |       |     |     |        |        |
|                 | EDA            | 2     | 2     | 2      | 0     | 0     | 0     | 1   | 0   | 0      | 7      |
|                 | Intermediate   |       |       |        |       |       |       |     |     |        |        |
|                 | Rate           | 4     | 0     | 5      | 2     | 2     | 0     | 0   | 0   | 0      | 13     |
|                 | Special Rate   | 73    | 29    | 96     | 23    | 31    | 9     | 3   | 3   | 0      | 267    |
|                 | Total          | 239   | 96    | 354    | 65    | 102   | 23    | 9   | 26  | 7      | 921    |
| All Wars and    | General Rate - |       |       |        |       |       |       |     |     |        |        |
| Conflicts       | 10-45%         | 917   | 659   | 1,161  | 352   | 436   | 163   | 19  | 81  | 20     | 3,808  |
|                 | General Rate - |       |       |        |       |       |       |     |     |        |        |
|                 | 50-95%         | 1,242 | 912   | 1,542  | 400   | 492   | 181   | 24  | 86  | 13     | 4,892  |
|                 | General Rate - |       |       |        |       |       |       |     |     |        |        |
|                 | 100%           | 849   | 558   | 933    | 224   | 316   | 114   | 13  | 51  | 17     | 3,075  |
|                 | General Rate - |       |       |        |       |       |       |     |     |        |        |
|                 | EDA            | 828   | 593   | 907    | 162   | 131   | 49    | 7   | 21  | 8      | 2,706  |
|                 | Intermediate   | 68    | 37    | 76     | 21    | 18    | 4     | 2   | 3   | 2      | 231    |
|                 | Special Rate   | 4,868 | 2,844 | 6,130  | 1,713 | 2,170 | 709   | 62  | 180 | 114    | 18,790 |
|                 | Total          | 8,772 | 5,603 | 10,749 | 2,872 | 3,563 | 1,220 | 127 | 422 | 174    | 33,502 |

Table 21: Disability Pensioners on Service Pension by State, Age Group and Conflict - March 2020

Total

|             | Second    | Korea,<br>Malaya & |         |          |            | Afghan- | War in Iraq | Other      | Peace-<br>keeping | Non-<br>operational |          |
|-------------|-----------|--------------------|---------|----------|------------|---------|-------------|------------|-------------------|---------------------|----------|
|             | World War | FESR               | Vietnam | Gulf War | East Timor | istan   | (2003)      | Operations | Forces            | Service             | All Wars |
| Under 55    | 0         | 0                  | 0       | 40       | 393        | 28      | 15          | 150        | 70                | 26                  | 651      |
| 55 to 59    | 0         | 0                  | 0       | 22       | 98         | 7       | 5           | 47         | 47                | 39                  | 232      |
| 60 to 64    | 0         | 0                  | 20      | 28       | 91         | 10      | 7           | 69         | 57                | 123                 | 371      |
| 65 to 69    | 0         | 0                  | 2,210   | 29       | 74         | 9       | 6           | 53         | 53                | 236                 | 2,619    |
| 70 to 74    | 0         | 774                | 16,044  | 13       | 33         | 1       | 2           | 22         | 45                | 240                 | 16,551   |
| 75 to 79    | 0         | 1,699              | 4,720   | 0        | 2          | 0       | 0           | 2          | 21                | 133                 | 5,524    |
| 80 to 84    | 0         | 1,604              | 1,590   | 0        | 1          | 0       | 0           | 0          | 7                 | 69                  | 2,696    |
| 85 to 89    | 0         | 1,256              | 494     | 0        | 0          | 0       | 0           | 0          | 1                 | 38                  | 1,578    |
| 90 or over  | 2,829     | 527                | 145     | 0        | 0          | 0       | 0           | 0          | 1                 | 17                  | 3,280    |
| Total       | 2,829     | 5,860              | 25,223  | 132      | 692        | 55      | 35          | 343        | 302               | 921                 | 33,502   |
| Average Age | 95.7      | 81.2               | 73.6    | 59.6     | 53.3       | 54.3    | 55.5        | 57.1       | 62.6              | 70.7                | 75.6     |

## **New South Wales**

|             | Second<br>World War | Korea,<br>Malaya &<br>FESR | Vietnam | Gulf War | East Timor | Afghan-<br>istan | War in Iraq<br>(2003) | Other<br>Operations | Peace-<br>keeping<br>Forces | Non-<br>operational<br>Service | All Wars |
|-------------|---------------------|----------------------------|---------|----------|------------|------------------|-----------------------|---------------------|-----------------------------|--------------------------------|----------|
| Under 55    | 0                   | 0                          | 0       | 9        | 74         | 3                | 2                     | 26                  | 12                          | 9                              | 126      |
| 55 to 59    | 0                   | 0                          | 0       | 8        | 26         | 2                | 1                     | 12                  | 10                          | 8                              | 56       |
| 60 to 64    | 0                   | 0                          | 8       | 9        | 23         | 5                | 1                     | 17                  | 14                          | 32                             | 97       |
| 65 to 69    | 0                   | 0                          | 534     | 9        | 12         | 6                | 2                     | 11                  | 10                          | 59                             | 629      |
| 70 to 74    | 0                   | 212                        | 4,089   | 9        | 3          | 0                | 0                     | 7                   | 11                          | 67                             | 4,230    |
| 75 to 79    | 0                   | 378                        | 1,169   | 0        | 0          | 0                | 0                     | 0                   | 4                           | 28                             | 1,327    |
| 80 to 84    | 0                   | 435                        | 376     | 0        | 1          | 0                | 0                     | 0                   | 3                           | 18                             | 695      |
| 85 to 89    | 0                   | 406                        | 134     | 0        | 0          | 0                | 0                     | 0                   | 0                           | 10                             | 490      |
| 90 or over  | 957                 | 190                        | 57      | 0        | 0          | 0                | 0                     | 0                   | 0                           | 8                              | 1,122    |
| Total       | 957                 | 1,621                      | 6,367   | 44       | 139        | 16               | 6                     | 73                  | 64                          | 239                            | 8,772    |
| Average Age | 95.7                | 82.0                       | 73.6    | 61.3     | 53.1       | 59.5             | 56.8                  | 58.2                | 63.3                        | 70.9                           | 76.5     |

Table 21: Disability Pensioners on Service Pension by State, Age Group and Conflict - March 2020

## Victoria

|             | Second<br>World War | Korea,<br>Malaya &<br>FESR | Vietnam | Gulf War | East Timor | Afghan-<br>istan | War in Iraq<br>(2003) | Other<br>Operations | Peace-<br>keeping<br>Forces | Non-<br>operational<br>Service | All Wars |
|-------------|---------------------|----------------------------|---------|----------|------------|------------------|-----------------------|---------------------|-----------------------------|--------------------------------|----------|
| Under 55    | 0                   | 0                          | 0       | 7        | 45         | 3                | 0                     | 18                  | 17                          | 0                              | 85       |
| 55 to 59    | 0                   | 0                          | 0       | 4        | 6          | 1                | 0                     | 5                   | 11                          | 5                              | 29       |
| 60 to 64    | 0                   | 0                          | 0       | 2        | 13         | 0                | 1                     | 5                   | 9                           | 11                             | 39       |
| 65 to 69    | 0                   | 0                          | 301     | 2        | 10         | 1                | 0                     | 5                   | 7                           | 32                             | 353      |
| 70 to 74    | 0                   | 86                         | 2,928   | 0        | 2          | 0                | 0                     | 2                   | 1                           | 20                             | 2,968    |
| 75 to 79    | 0                   | 209                        | 701     | 0        | 0          | 0                | 0                     | 0                   | 0                           | 11                             | 796      |
| 80 to 84    | 0                   | 216                        | 210     | 0        | 0          | 0                | 0                     | 0                   | 0                           | 9                              | 357      |
| 85 to 89    | 0                   | 196                        | 64      | 0        | 0          | 0                | 0                     | 0                   | 0                           | 5                              | 243      |
| 90 or over  | 670                 | 73                         | 15      | 0        | 0          | 0                | 0                     | 0                   | 0                           | 3                              | 733      |
| Total       | 670                 | 780                        | 4,219   | 15       | 76         | 5                | 1                     | 35                  | 45                          | 96                             | 5,603    |
| Average Age | 95.8                | 81.7                       | 73.4    | 55.4     | 53.1       | 53.2             | 64.0                  | 56.1                | 57.1                        | 71.4                           | 76.3     |

## Queensland

|             | Second<br>World War | Korea,<br>Malaya &<br>FESR | Vietnam | Gulf War | East Timor | Afghan-<br>istan | War in Iraq<br>(2003) | Other<br>Operations | Peace-<br>keeping<br>Forces | Non-<br>operational<br>Service | All Wars |
|-------------|---------------------|----------------------------|---------|----------|------------|------------------|-----------------------|---------------------|-----------------------------|--------------------------------|----------|
| Under 55    | 0                   | 0                          | 0       | 13       | 212        | 10               | 10                    | 75                  | 30                          | 9                              | 313      |
| 55 to 59    | 0                   | 0                          | 0       | 4        | 56         | 2                | 2                     | 22                  | 19                          | 14                             | 106      |
| 60 to 64    | 0                   | 0                          | 6       | 10       | 43         | 1                | 2                     | 30                  | 21                          | 56                             | 153      |
| 65 to 69    | 0                   | 0                          | 737     | 10       | 41         | 1                | 4                     | 29                  | 31                          | 91                             | 916      |
| 70 to 74    | 0                   | 240                        | 4,841   | 3        | 22         | 0                | 2                     | 11                  | 26                          | 83                             | 5,016    |
| 75 to 79    | 0                   | 619                        | 1,648   | 0        | 0          | 0                | 0                     | 1                   | 14                          | 62                             | 1,974    |
| 80 to 84    | 0                   | 594                        | 639     | 0        | 0          | 0                | 0                     | 0                   | 2                           | 24                             | 1,035    |
| 85 to 89    | 0                   | 389                        | 187     | 0        | 0          | 0                | 0                     | 0                   | 0                           | 13                             | 510      |
| 90 or over  | 584                 | 154                        | 48      | 0        | 0          | 0                | 0                     | 0                   | 1                           | 2                              | 726      |
| Total       | 584                 | 1,996                      | 8,106   | 40       | 374        | 14               | 20                    | 168                 | 144                         | 354                            | 10,749   |
| Average Age | 95.7                | 81.0                       | 73.9    | 59.8     | 53.4       | 50.4             | 55.4                  | 57.0                | 63.8                        | 70.3                           | 74.7     |

Table 21: Disability Pensioners on Service Pension by State, Age Group and Conflict - March 2020

## **South Australia**

|             | Second<br>World War | Korea,<br>Malaya & |         |          |            | Afghan- | War in Iraq | Other      |        |         |          |
|-------------|---------------------|--------------------|---------|----------|------------|---------|-------------|------------|--------|---------|----------|
|             | World War           | FESR               | Vietnam | Gulf War | East Timor | istan   | (2003)      | Operations | Forces | Service | All Wars |
| Under 55    | 0                   | 0                  | 0       | 4        | 16         | 0       | 1           | 5          | 3      | 1       | 26       |
| 55 to 59    | 0                   | 0                  | 0       | 0        | 4          | 0       | 1           | 3          | 0      | 3       | 11       |
| 60 to 64    | 0                   | 0                  | 2       | 1        | 3          | 0       | 0           | 7          | 1      | 7       | 21       |
| 65 to 69    | 0                   | 0                  | 265     | 3        | 5          | 0       | 0           | 3          | 1      | 23      | 298      |
| 70 to 74    | 0                   | 79                 | 1,523   | 0        | 1          | 0       | 0           | 1          | 2      | 23      | 1,576    |
| 75 to 79    | 0                   | 149                | 376     | 0        | 1          | 0       | 0           | 0          | 1      | 5       | 447      |
| 80 to 84    | 0                   | 88                 | 94      | 0        | 0          | 0       | 0           | 0          | 1      | 2       | 157      |
| 85 to 89    | 0                   | 58                 | 28      | 0        | 0          | 0       | 0           | 0          | 0      | 0       | 76       |
| 90 or over  | 240                 | 29                 | 6       | 0        | 0          | 0       | 0           | 0          | 0      | 1       | 260      |
| Total       | 240                 | 403                | 2,294   | 8        | 30         | 0       | 2           | 19         | 9      | 65      | 2,872    |
| Average Age | 95.6                | 79.6               | 73.0    | 58.9     | 54.2       |         | 50.0        | 58.9       | 65.9   | 69.3    | 75.0     |

## Western Australia

|             | Second    | korea,<br>Malaya & |         |          |            | Afghan- | War in Iraq | Other      | Peace-<br>keeping | Non-<br>operational |          |
|-------------|-----------|--------------------|---------|----------|------------|---------|-------------|------------|-------------------|---------------------|----------|
|             | World War | FESR               | Vietnam | Gulf War | East Timor | istan   | (2003)      | Operations | Forces            | Service             | All Wars |
| Under 55    | 0         | 0                  | 0       | 5        | 25         | 10      | 1           | 13         | 4                 | 2                   | 56       |
| 55 to 59    | 0         | 0                  | 0       | 4        | 3          | 2       | 1           | 4          | 5                 | 5                   | 19       |
| 60 to 64    | 0         | 0                  | 1       | 4        | 7          | 4       | 2           | 8          | 5                 | 12                  | 39       |
| 65 to 69    | 0         | 0                  | 226     | 4        | 2          | 1       | 0           | 3          | 3                 | 17                  | 255      |
| 70 to 74    | 0         | 107                | 1,741   | 0        | 2          | 0       | 0           | 1          | 3                 | 31                  | 1,802    |
| 75 to 79    | 0         | 235                | 547     | 0        | 1          | 0       | 0           | 0          | 1                 | 18                  | 652      |
| 80 to 84    | 0         | 181                | 189     | 0        | 0          | 0       | 0           | 0          | 0                 | 10                  | 305      |
| 85 to 89    | 0         | 139                | 48      | 0        | 0          | 0       | 0           | 0          | 0                 | 5                   | 165      |
| 90 or over  | 230       | 55                 | 9       | 0        | 0          | 0       | 0           | 0          | 0                 | 2                   | 270      |
| Total       | 230       | 717                | 2,761   | 17       | 40         | 17      | 4           | 29         | 21                | 102                 | 3,563    |
| Average Age | 95.6      | 80.6               | 73.6    | 58.1     | 53.7       | 52.9    | 55.0        | 56.3       | 62.0              | 71.6                | 75.3     |

Table 21: Disability Pensioners on Service Pension by State, Age Group and Conflict - March 2020

## Tasmania

|             | Second<br>World War | korea,<br>Malaya &<br>FESR | Vietnam | Gulf War | East Timor | Afghan-<br>istan | War in Iraq<br>(2003) | Other<br>Operations | Peace-<br>keeping<br>Forces | Non-<br>operational<br>Service | All Wars |
|-------------|---------------------|----------------------------|---------|----------|------------|------------------|-----------------------|---------------------|-----------------------------|--------------------------------|----------|
| Under 55    | 0                   | 0                          | 0       | 2        | 15         | 1                | 1                     | 7                   | 3                           | 3                              | 30       |
| 55 to 59    | 0                   | 0                          | 0       | 2        | 3          | 0                | 0                     | 1                   | 1                           | 3                              | 9        |
| 60 to 64    | 0                   | 0                          | 3       | 0        | 0          | 0                | 0                     | 0                   | 3                           | 3                              | 9        |
| 65 to 69    | 0                   | 0                          | 104     | 0        | 2          | 0                | 0                     | 1                   | 0                           | 8                              | 115      |
| 70 to 74    | 0                   | 30                         | 610     | 0        | 3          | 1                | 0                     | 0                   | 1                           | 5                              | 631      |
| 75 to 79    | 0                   | 64                         | 163     | 0        | 0          | 0                | 0                     | 0                   | 1                           | 0                              | 186      |
| 80 to 84    | 0                   | 50                         | 35      | 0        | 0          | 0                | 0                     | 0                   | 1                           | 0                              | 71       |
| 85 to 89    | 0                   | 45                         | 12      | 0        | 0          | 0                | 0                     | 0                   | 1                           | 1                              | 51       |
| 90 or over  | 108                 | 15                         | 1       | 0        | 0          | 0                | 0                     | 0                   | 0                           | 0                              | 118      |
| Total       | 108                 | 204                        | 928     | 4        | 23         | 2                | 1                     | 9                   | 11                          | 23                             | 1,220    |
| Average Age | 95.9                | 81.0                       | 73.1    | 54.3     | 51.5       | 61.5             | 47.0                  | 51.9                | 65.1                        | 64.7                           | 75.1     |

# **Northern Territory**

|             | Second<br>World War | Korea,<br>Malaya &<br>FESR | Vietnam | Gulf War | East Timor | Afghan-<br>istan | War in Iraq<br>(2003) | Other<br>Operations | Peace-<br>keeping<br>Forces | Non-<br>operational<br>Service | All Wars |
|-------------|---------------------|----------------------------|---------|----------|------------|------------------|-----------------------|---------------------|-----------------------------|--------------------------------|----------|
| Under 55    | 0                   | 0                          | 0       | 0        | 2          | 0                | 0                     | 0                   | 0                           | 1                              | 3        |
| 55 to 59    | 0                   | 0                          | 0       | 0        | 0          | 0                | 0                     | 0                   | 0                           | 1                              | 1        |
| 60 to 64    | 0                   | 0                          | 0       | 0        | 0          | 0                | 0                     | 0                   | 2                           | 1                              | 3        |
| 65 to 69    | 0                   | 0                          | 9       | 0        | 1          | 0                | 0                     | 0                   | 0                           | 3                              | 13       |
| 70 to 74    | 0                   | 4                          | 62      | 0        | 0          | 0                | 0                     | 0                   | 0                           | 2                              | 65       |
| 75 to 79    | 0                   | 11                         | 21      | 0        | 0          | 0                | 0                     | 0                   | 0                           | 0                              | 26       |
| 80 to 84    | 0                   | 4                          | 4       | 0        | 0          | 0                | 0                     | 0                   | 0                           | 0                              | 7        |
| 85 to 89    | 0                   | 1                          | 3       | 0        | 0          | 0                | 0                     | 0                   | 0                           | 1                              | 5        |
| 90 or over  | 3                   | 1                          | 0       | 0        | 0          | 0                | 0                     | 0                   | 0                           | 0                              | 4        |
| Total       | 3                   | 21                         | 99      | 0        | 3          | 0                | 0                     | 0                   | 2                           | 9                              | 127      |
| Average Age | 98.0                | 78.0                       | 73.5    |          | 54.7       |                  |                       |                     | 60.5                        | 66.6                           | 73.5     |

Table 21: Disability Pensioners on Service Pension by State, Age Group and Conflict - March 2020

**Australian Capital Territory** 

|             | Second<br>World War | Korea,<br>Malaya &<br>FESR | Vietnam | Gulf War | East Timor | Afghan-<br>istan | War in Iraq<br>(2003) | Other<br>Operations | Peace-<br>keeping<br>Forces | Non-<br>operational<br>Service | All Wars |
|-------------|---------------------|----------------------------|---------|----------|------------|------------------|-----------------------|---------------------|-----------------------------|--------------------------------|----------|
| Under 55    | 0                   | 0                          | 0       | 0        | 1          | 0                | 0                     | 1                   | 0                           | 0                              | 2        |
| 55 to 59    | 0                   | 0                          | 0       | 0        | 0          | 0                | 0                     | 0                   | 0                           | 0                              | 0        |
| 60 to 64    | 0                   | 0                          | 0       | 1        | 1          | 0                | 1                     | 2                   | 1                           | 1                              | 7        |
| 65 to 69    | 0                   | 0                          | 18      | 0        | 1          | 0                | 0                     | 1                   | 1                           | 1                              | 21       |
| 70 to 74    | 0                   | 11                         | 161     | 1        | 0          | 0                | 0                     | 0                   | 1                           | 6                              | 170      |
| 75 to 79    | 0                   | 27                         | 68      | 0        | 0          | 0                | 0                     | 1                   | 0                           | 8                              | 88       |
| 80 to 84    | 0                   | 32                         | 37      | 0        | 0          | 0                | 0                     | 0                   | 0                           | 6                              | 60       |
| 85 to 89    | 0                   | 20                         | 16      | 0        | 0          | 0                | 0                     | 0                   | 0                           | 3                              | 34       |
| 90 or over  | 31                  | 9                          | 8       | 0        | 0          | 0                | 0                     | 0                   | 0                           | 1                              | 40       |
| Total       | 31                  | 99                         | 308     | 2        | 3          | 0                | 1                     | 5                   | 3                           | 26                             | 422      |
| Average Age | 95.6                | 81.5                       | 75.3    | 68.0     | 58.3       |                  | 64.0                  | 63.2                | 65.7                        | 77.8                           | 77.3     |

Overseas

|             | Second<br>World War | Korea,<br>Malaya &<br>FESR | Vietnam | Gulf War | East Timor | Afghan-<br>istan | War in Iraq<br>(2003) | Other<br>Operations | Peace-<br>keeping<br>Forces | Non-<br>operational<br>Service | All Wars |
|-------------|---------------------|----------------------------|---------|----------|------------|------------------|-----------------------|---------------------|-----------------------------|--------------------------------|----------|
| Under 55    | 0                   | 0                          | 0       | 0        | 3          | 1                | 0                     | 5                   | 1                           | 1                              | 10       |
| 55 to 59    | 0                   | 0                          | 0       | 0        | 0          | 0                | 0                     | 0                   | 1                           | 0                              | 1        |
| 60 to 64    | 0                   | 0                          | 0       | 1        | 1          | 0                | 0                     | 0                   | 1                           | 0                              | 3        |
| 65 to 69    | 0                   | 0                          | 16      | 1        | 0          | 0                | 0                     | 0                   | 0                           | 2                              | 19       |
| 70 to 74    | 0                   | 5                          | 89      | 0        | 0          | 0                | 0                     | 0                   | 0                           | 3                              | 93       |
| 75 to 79    | 0                   | 7                          | 27      | 0        | 0          | 0                | 0                     | 0                   | 0                           | 1                              | 28       |
| 80 to 84    | 0                   | 4                          | 6       | 0        | 0          | 0                | 0                     | 0                   | 0                           | 0                              | 9        |
| 85 to 89    | 0                   | 2                          | 2       | 0        | 0          | 0                | 0                     | 0                   | 0                           | 0                              | 4        |
| 90 or over  | 6                   | 1                          | 1       | 0        | 0          | 0                | 0                     | 0                   | 0                           | 0                              | 7        |
| Total       | 6                   | 19                         | 141     | 2        | 4          | 1                | 0                     | 5                   | 3                           | 7                              | 174      |
| Average Age | 95.5                | 78.7                       | 73.2    | 65.0     | 47.5       | 43.0             |                       | 49.2                | 56.3                        | 68.0                           | 72.4     |

Table 22: Specific Disability Allowances by Item Number and State - March 2020

|     |  | NSW | VIC | QLD | SA | WA | TAS | NT | ACT | O'seas | Total |
|-----|--|-----|-----|-----|----|----|-----|----|-----|--------|-------|
| 001 | Two arms amputated   | 0   | 0   | 0   | 0  | 0  | 0   | 0  | 0   | 0      | 0     |
| 002 | Two legs and one arm amputated                                 | 0   | 0   | 0   | 0  | 0  | 0   | 0  | 0   | 0      | 0     |
| 003 | Two legs amputated above the knee                              | 0   | 1   | 3   | 2  | 3  | 0   | 0  | 0   | 0      | 9     |
| 004 | Two legs amputated and blinded in one eye                      | 0   | 0   | 0   | 0  | 0  | 0   | 0  | 0   | 0      | 0     |
| 005 | One arm and one leg amputated and blinded in one eye           | 0   | 0   | 0   | 0  | 0  | 0   | 0  | 0   | 0      | 0     |
| 006 | One leg and one arm amputated                                  | 1   | 0   | 0   | 0  | 1  | 0   | 0  | 0   | 0      | 2     |
| 007 | One leg amputated above, and one leg amputated below, the knee | 0   | 0   | 0   | 0  | 0  | 0   | 0  | 0   | 0      | 0     |
| 800 | Two legs amputated below the knee                              | 0   | 0   | 1   | 0  | 0  | 0   | 0  | 0   | 0      | 1     |
| 009 | One arm amputated and blinded in one eye                       | 0   | 0   | 0   | 0  | 0  | 0   | 0  | 0   | 0      | 0     |
| 010 | One leg amputated and blinded in one eye                       | 0   | 0   | 0   | 0  | 0  | 0   | 0  | 0   | 0      | 0     |
| 011 | One leg amputated above the knee                               | 2   | 4   | 2   | 2  | 0  | 0   | 0  | 0   | 0      | 10    |
| 012 | One leg amputated below the knee                               | 5   | 4   | 8   | 0  | 1  | 2   | 0  | 1   | 1      | 22    |
| 013 | One arm amputated above the elbow                              | 2   | 0   | 0   | 1  | 0  | 0   | 0  | 0   | 0      | 3     |
| 014 | One arm amputated below the elbow                              | 1   | 1   | 1   | 0  | 0  | 0   | 0  | 0   | 0      | 3     |
| 015 | Blinded in one eye   | 66  | 23  | 47  | 12 | 8  | 2   | 0  | 0   | 2      | 160   |
|     | Total  | 77  | 33  | 62  | 17 | 13 | 4   | 0  | 1   | 3      | 210   |

Table 23: Social Security Age Pensioners by Age Group and State - March 2020

|             | NSW  | VIC  | QLD   | SA   | WA   | TAS  | NT   | ACT  | O'seas | Total |
|-------------|------|------|-------|------|------|------|------|------|--------|-------|
| Under 55    | 0    | 0    | 0     | 0    | 0    | 0    | 0    | 0    | 0      | 0     |
| 55 to 59    | 0    | 0    | 0     | 0    | 0    | 0    | 0    | 0    | 0      | 0     |
| 60 to 64    | 0    | 0    | 0     | 0    | 0    | 0    | 0    | 0    | 0      | 0     |
| 65 to 69    | 151  | 99   | 409   | 76   | 82   | 31   | 6    | 9    | 4      | 867   |
| 70 to 74    | 197  | 106  | 415   | 65   | 95   | 32   | 5    | 12   | 3      | 930   |
| 75 to 79    | 77   | 38   | 160   | 27   | 48   | 6    | 1    | 7    | 2      | 366   |
| 80 to 84    | 78   | 44   | 86    | 14   | 27   | 10   | 0    | 2    | 2      | 263   |
| 85 to 89    | 55   | 43   | 44    | 17   | 19   | 5    | 0    | 5    | 0      | 188   |
| 90 or over  | 213  | 172  | 148   | 61   | 65   | 10   | 1    | 8    | 1      | 679   |
| Total       | 771  | 502  | 1,262 | 260  | 336  | 94   | 13   | 43   | 12     | 3,293 |
| Average Age | 79.6 | 81.0 | 74.8  | 77.9 | 77.5 | 74.8 | 72.2 | 78.0 | 74.1   | 77.0  |

Table 24: Disability Pensioners Also Receiving Social Security Age Pension by Disability Pension Rate and State - March 2020

|                    |              | NSW | VIC | QLD | SA  | WA  | TAS | NT | ACT | O'seas | Total |
|--------------------|--------------|-----|-----|-----|-----|-----|-----|----|-----|--------|-------|
| General Rate       | 010          | 17  | 7   | 14  | 9   | 6   | 2   | 0  | 1   | 0      | 56    |
|                    | 015          | 0   | 0   | 0   | 0   | 1   | 0   | 0  | 0   | 0      | 1     |
|                    | 020          | 22  | 14  | 26  | 7   | 11  | 7   | 0  | 1   | 1      | 89    |
|                    | 025          | 0   | 0   | 0   | 0   | 0   | 0   | 0  | 0   | 0      | 0     |
|                    | 030          | 23  | 20  | 33  | 10  | 16  | 4   | 1  | 3   | 1      | 111   |
|                    | 035          | 0   | 0   | 0   | 0   | 0   | 0   | 0  | 0   | 0      | 0     |
|                    | 040          | 30  | 25  | 67  | 8   | 13  | 6   | 2  | 1   | 0      | 152   |
|                    | 045          | 0   | 0   | 0   | 0   | 0   | 0   | 0  | 0   | 0      | 0     |
|                    | 050          | 19  | 18  | 40  | 8   | 16  | 1   | 0  | 2   | 0      | 104   |
|                    | 055          | 0   | 0   | 0   | 0   | 0   | 0   | 0  | 0   | 0      | 0     |
|                    | 060          | 35  | 20  | 52  | 7   | 9   | 5   | 0  | 1   | 2      | 131   |
|                    | 065          | 0   | 0   | 0   | 0   | 0   | 0   | 0  | 0   | 0      | 0     |
|                    | 070          | 17  | 12  | 42  | 5   | 5   | 2   | 0  | 2   | 0      | 85    |
|                    | 075          | 0   | 0   | 0   | 0   | 0   | 0   | 0  | 0   | 0      | 0     |
|                    | 080          | 16  | 19  | 32  | 11  | 5   | 1   | 0  | 2   | 1      | 87    |
|                    | 085          | 0   | 0   | 0   | 0   | 0   | 0   | 0  | 0   | 0      | 0     |
|                    | 090          | 16  | 9   | 30  | 2   | 8   | 1   | 0  | 0   | 1      | 67    |
|                    | 095          | 0   | 0   | 0   | 0   | 0   | 0   | 0  | 0   | 0      | 0     |
|                    | 100          | 117 | 71  | 187 | 31  | 47  | 12  | 2  | 8   | 1      | 476   |
|                    | EDA          | 67  | 54  | 114 | 9   | 8   | 5   | 0  | 2   | 4      | 263   |
|                    | Total        | 379 | 269 | 637 | 107 | 145 | 46  | 5  | 23  | 11     | 1,622 |
| Intermediate       | Intermediate | 7   | 2   | 8   | 2   | 3   | 0   | 0  | 0   | 0      | 22    |
|                    | Total        | 7   | 2   | 8   | 2   | 3   | 0   | 0  | 0   | 0      | 22    |
| Special Rate       | Blind        | 1   | 2   | 5   | 1   | 0   | 0   | 0  | 0   | 0      | 9     |
|                    | TPI          | 81  | 25  | 178 | 44  | 38  | 17  | 3  | 0   | 0      | 386   |
|                    | TTI          | 0   | 0   | 0   | 0   | 0   | 0   | 0  | 0   | 0      | 0     |
|                    | Total        | 82  | 27  | 183 | 45  | 38  | 17  | 3  | 0   | 0      | 395   |
| <b>Grand Total</b> |              | 468 | 298 | 828 | 154 | 186 | 63  | 8  | 23  | 11     | 2,039 |

Table 25: Disability Pensioners also Receiving Social Security Age Pension by Conflict,
Disability Pension Rate Group and Age Group - March 2020

|                 |                   | 65 to 69 | /0 to /4 | 75 to 79 | 80 to 84 | 85 to 89 | 90 or Over | I otal |
|-----------------|-------------------|----------|----------|----------|----------|----------|------------|--------|
| Second World    | General Rate -    |          |          |          |          |          |            |        |
| War             | 10-45%            | 0        | 0        | 0        | 0        | 0        | 84         | 84     |
|                 | General Rate -    |          |          |          |          |          |            |        |
|                 | 50-95%            | 0        | 0        | 0        | 0        | 0        | 78         | 78     |
|                 | General Rate -    |          |          |          |          |          |            |        |
|                 | 100%              | 0        | 0        | 0        | 0        | 0        | 125        | 125    |
|                 | General Rate -    |          |          |          |          |          |            |        |
|                 | EDA               | 0        | 0        | 0        | 0        | 0        | 96         | 96     |
|                 | Intermediate Rate | 0        | 0        | 0        | 0        | 0        | 0          | 0      |
|                 | Special Rate      | 0        | 0        | 0        | 0        | 0        | 33         | 33     |
|                 | Total             | 0        | 0        | 0        | 0        | 0        | 416        | 416    |
| Korea, Malaya & | General Rate -    |          |          |          |          |          |            |        |
| FESR            | 10-45%            | 0        | 1        | 4        | 6        | 8        | 1          | 20     |
|                 | General Rate -    |          |          |          |          |          |            |        |
|                 | 50-95%            | 0        | 0        | 10       | 9        | 2        | 0          | 21     |
|                 | General Rate -    |          |          |          |          |          |            |        |
|                 | 100%              | 0        | 1        | 10       | 15       | 2        | 0          | 28     |
|                 | General Rate -    |          |          |          |          |          |            |        |
|                 | EDA               | 0        | 0        | 12       | 10       | 3        | 1          | 26     |
|                 | Intermediate Rate | 0        | 0        | 0        | 0        | 0        | 0          | 0      |
|                 | Special Rate      | 0        | 1        | 6        | 1        | 1        | 2          | 11     |
|                 | Total             | 0        | 3        | 42       | 41       | 16       | 4          | 106    |
| Vietnam         | General Rate -    |          |          |          |          |          |            |        |
|                 | 10-45%            | 0        | 1        | 1        | 3        | 0        | 0          | 5      |
|                 | General Rate -    |          |          |          |          |          |            |        |
|                 | 50-95%            | 0        | 1        | 1        | 1        | 0        | 0          | 3      |
|                 | General Rate -    |          |          |          |          |          |            |        |
|                 | 100%              | 0        | 3        | 3        | 1        | 0        | 1          | 8      |
|                 | General Rate -    |          |          |          |          |          |            |        |
|                 | EDA               | 0        | 1        | 2        | 1        | 0        | 0          | 4      |
|                 | Intermediate Rate | 0        | 0        | 0        | 0        | 0        | 0          | 0      |
|                 | Special Rate      | 1        | 3        | 1        | 0        | 0        | 0          | 5      |
|                 | Total             | 1        | 9        | 8        | 6        | 0        | 1          | 25     |

Table 25: Disability Pensioners also Receiving Social Security Age Pension by Conflict,
Disability Pension Rate Group and Age Group - March 2020

|             |                   | 65 to 69 | /0 to /4 | /5 to /9 | 80 to 84 | 85 to 89 | 90 or Over | lotal |
|-------------|-------------------|----------|----------|----------|----------|----------|------------|-------|
| Gulf War    | General Rate -    |          |          |          |          |          |            |       |
|             | 10-45%            | 0        | 0        | 0        | 0        | 0        | 0          | 0     |
|             | General Rate -    |          |          |          |          |          |            |       |
|             | 50-95%            | 0        | 0        | 0        | 0        | 0        | 0          | 0     |
|             | General Rate -    |          |          |          |          |          |            |       |
|             | 100%              | 0        | 0        | 0        | 0        | 0        | 0          | 0     |
|             | General Rate -    |          |          |          |          |          |            |       |
|             | EDA               | 0        | 0        | 0        | 0        | 0        | 0          | 0     |
|             | Intermediate Rate | 0        | 0        | 0        | 0        | 0        | 0          | 0     |
|             | Special Rate      | 1        | 0        | 0        | 0        | 0        | 0          | 1     |
|             | Total             | 1        | 0        | 0        | 0        | 0        | 0          | 1     |
| East Timor  | General Rate -    |          |          |          |          |          |            |       |
|             | 10-45%            | 0        | 0        | 0        | 0        | 0        | 0          | 0     |
|             | General Rate -    |          |          |          |          |          |            |       |
|             | 50-95%            | 0        | 0        | 0        | 0        | 0        | 0          | 0     |
|             | General Rate -    |          |          |          |          |          |            |       |
|             | 100%              | 0        | 0        | 0        | 0        | 0        | 0          | 0     |
|             | General Rate -    |          |          |          |          |          |            |       |
|             | EDA               | 0        | 1        | 0        | 0        | 0        | 0          | 1     |
|             | Intermediate Rate | 0        | 0        | 0        | 0        | 0        | 0          | 0     |
|             | Special Rate      | 0        | 0        | 0        | 0        | 0        | 0          | 0     |
|             | Total             | 0        | 1        | 0        | 0        | 0        | 0          | 1     |
| Afghanistan | General Rate -    |          |          |          |          |          |            |       |
|             | 10-45%            | 0        | 0        | 0        | 0        | 0        | 0          | 0     |
|             | General Rate -    |          |          |          |          |          |            |       |
|             | 50-95%            | 0        | 0        | 0        | 0        | 0        | 0          | 0     |
|             | General Rate -    |          |          |          |          |          |            |       |
|             | 100%              | 0        | 0        | 0        | 0        | 0        | 0          | 0     |
|             | General Rate -    |          |          |          |          |          |            |       |
|             | EDA               | 0        | 0        | 0        | 0        | 0        | 0          | 0     |
|             | Intermediate Rate | 0        | 0        | 0        | 0        | 0        | 0          | 0     |
|             | Special Rate      | 0        | 0        | 0        | 0        | 0        | 0          | 0     |
|             | Total             | 0        | 0        | 0        | 0        | 0        | 0          | 0     |

Table 25: Disability Pensioners also Receiving Social Security Age Pension by Conflict,
Disability Pension Rate Group and Age Group - March 2020

|                  |                              | 65 to 69 | /0 to /4 | /5 to /9 | 80 to 84 | 85 to 89 | 90 or Over | lotal |
|------------------|------------------------------|----------|----------|----------|----------|----------|------------|-------|
| War in Irag (200 | 3) General Rate -            |          |          |          |          |          |            |       |
| (200             | 10-45%                       | 0        | 0        | 0        | 0        | 0        | 0          | 0     |
|                  | General Rate -               |          |          |          |          |          |            |       |
|                  | 50-95%                       | 0        | 0        | 0        | 0        | 0        | 0          | 0     |
|                  | General Rate -               |          |          |          |          |          |            |       |
|                  | 100%                         | 0        | 0        | 0        | 0        | 0        | 0          | 0     |
|                  | General Rate -               |          |          |          |          |          |            |       |
|                  | EDA                          | 0        | 0        | 0        | 0        | 0        | 0          | 0     |
|                  | Intermediate Rate            | 0        | 0        | 0        | 0        | 0        | 0          | 0     |
|                  | Special Rate                 | 0        | 0        | 0        | 0        | 0        | 0          | 0     |
|                  | Total                        | 0        | 0        | 0        | 0        | 0        | 0          | 0     |
| Other Operation  | <sub>IS</sub> General Rate - |          |          |          |          |          |            |       |
| •                | 10-45%                       | 1        | 0        | 0        | 0        | 0        | 0          | 1     |
|                  | General Rate -               |          |          |          |          |          |            |       |
|                  | 50-95%                       | 0        | 0        | 0        | 0        | 0        | 0          | 0     |
|                  | General Rate -               |          |          |          |          |          |            |       |
|                  | 100%                         | 0        | 0        | 0        | 0        | 0        | 0          | 0     |
|                  | General Rate -               |          |          |          |          |          |            |       |
|                  | EDA                          | 0        | 1        | 0        | 0        | 0        | 0          | 1     |
|                  | Intermediate Rate            | 0        | 0        | 0        | 0        | 0        | 0          | 0     |
|                  | Special Rate                 | 0        | 0        | 0        | 0        | 0        | 0          | 0     |
|                  | Total                        | 1        | 1        | 0        | 0        | 0        | 0          | 2     |
| Peacekeeping     | General Rate -               |          |          |          |          |          |            |       |
| Forces           | 10-45%                       | 0        | 0        | 0        | 1        | 0        | 0          | 1     |
|                  | General Rate -               |          |          |          |          |          |            |       |
|                  | 50-95%                       | 1        | 1        | 1        | 1        | 0        | 0          | 4     |
|                  | General Rate -               |          |          |          |          |          |            |       |
|                  | 100%                         | 4        | 8        | 4        | 1        | 0        | 0          | 17    |
|                  | General Rate -               |          |          |          |          |          |            |       |
|                  | EDA                          | 0        | 4        | 2        | 1        | 0        | 0          | 7     |
|                  | Intermediate Rate            | 0        | 0        | 0        | 0        | 0        | 0          | 0     |
|                  | Special Rate                 | 7        | 5        | 3        | 1        | 0        | 1          | 17    |
|                  | Total                        | 12       | 18       | 10       | 5        | 0        | 1          | 46    |

Table 25: Disability Pensioners also Receiving Social Security Age Pension by Conflict,
Disability Pension Rate Group and Age Group - March 2020

|                 |                   | 65 to 69 | /0 to /4 | /5 to /9 | 80 to 84 | 85 to 89 | 90 or Over | lotai |
|-----------------|-------------------|----------|----------|----------|----------|----------|------------|-------|
| Non-operational | General Rate -    |          |          |          |          |          |            |       |
| Service .       | 10-45%            | 128      | 114      | 27       | 20       | 10       | 1          | 300   |
|                 | General Rate -    |          |          |          |          |          |            |       |
|                 | 50-95%            | 148      | 138      | 47       | 21       | 11       | 3          | 368   |
|                 | General Rate -    |          |          |          |          |          |            |       |
|                 | 100%              | 104      | 136      | 29       | 26       | 3        | 4          | 302   |
|                 | General Rate -    |          |          |          |          |          |            |       |
|                 | EDA               | 33       | 55       | 25       | 14       | 5        | 2          | 134   |
|                 | Intermediate Rate | 11       | 7        | 4        | 0        | 0        | 0          | 22    |
|                 | Special Rate      | 166      | 116      | 38       | 8        | 1        | 0          | 329   |
|                 | Total             | 590      | 566      | 170      | 89       | 30       | 10         | 1,455 |
| All Wars and    | General Rate -    |          |          |          |          |          |            |       |
| Conflicts       | 10-45%            | 129      | 115      | 31       | 30       | 18       | 86         | 409   |
|                 | General Rate -    |          |          |          |          |          |            |       |
|                 | 50-95%            | 149      | 140      | 59       | 32       | 13       | 81         | 474   |
|                 | General Rate -    |          |          |          |          |          |            |       |
|                 | 100%              | 108      | 148      | 44       | 42       | 5        | 129        | 476   |
|                 | General Rate -    |          |          |          |          |          |            |       |
|                 | EDA               | 33       | 60       | 39       | 25       | 8        | 98         | 263   |
|                 | Intermediate Rate | 11       | 7        | 4        | 0        | 0        | 0          | 22    |
|                 | Special Rate      | 175      | 125      | 48       | 10       | 2        | 35         | 395   |
|                 | Total             | 605      | 595      | 225      | 139      | 46       | 429        | 2,039 |

Table 26: Defence Force Income Support Allowance by Type and State - March 2020

|                         |              | NSW      | VIC      | QLD      | SA       | WA       | TAS      | NT       | ACT      | O'seas   | Total    |
|-------------------------|--------------|----------|----------|----------|----------|----------|----------|----------|----------|----------|----------|
| DFISA Centrelink        | Persons      | 2,901    | 1,714    | 4,436    | 687      | 1,008    | 383      | 50       | 213      | 42       | 11,434   |
| Pension                 | Ave' Payment | \$149.21 | \$135.36 | \$155.27 | \$146.84 | \$159.43 | \$152.84 | \$174.54 | \$91.72  | \$109.16 | \$149.26 |
| <b>DFISA Centrelink</b> | Persons      | 2        | 5        | 5        | 1        | 4        | 0        | 0        | 0        | 0        | 17       |
| Benefit                 | Ave' Payment | \$96.88  | \$84.37  | \$107.47 | \$48.63  | \$192.28 |          |          |          |          | \$115.92 |
| DFISA DVA               | Persons      | 637      | 380      | 1,183    | 201      | 255      | 84       | 13       | 45       | 12       | 2,810    |
|                         | Ave' Payment | \$163.01 | \$145.75 | \$175.60 | \$202.65 | \$164.78 | \$182.66 | \$162.72 | \$120.77 | \$187.02 | \$168.98 |
| Total                   | Persons      | 3,540    | 2,099    | 5,624    | 889      | 1,267    | 467      | 63       | 258      | 54       | 14,261   |
|                         | Ave' Payment | \$151.66 | \$137.12 | \$159.51 | \$159.35 | \$160.61 | \$158.21 | \$172.10 | \$96.79  | \$126.46 | \$153.11 |

Table 27: Defence Force Income Support Allowance by Type and Age Group - March 2020

|                          | Under 55 | 55 to 59 | 60 to 64 | 65 to 69 | 70 to 74 | 75 to 79 | 80 to 84 | 85 to 89 | 90 or over | Unknown | Total  |
|--------------------------|----------|----------|----------|----------|----------|----------|----------|----------|------------|---------|--------|
| DFISA Centrelink Pension | 663      | 844      | 1,393    | 3,163    | 2,454    | 1,102    | 633      | 286      | 886        | 10      | 11,434 |
| DFISA Centrelink Benefit | 9        | 1        | 2        | 5        | 0        | 0        | 0        | 0        | 0          | 0       | 17     |
| DFISA DVA                | 0        | 0        | 0        | 830      | 893      | 339      | 211      | 97       | 440        | 0       | 2,810  |
| Total                    | 672      | 845      | 1,395    | 3,998    | 3,347    | 1,441    | 844      | 383      | 1,326      | 10      | 14,261 |

Table 28: Defence Force Income Support allowance also Receiving Disability Pension by Conflict and State - March 2020

|                         | NSW   | VIC   | QLD   | SA  | WA  | TAS | NT | ACT | O'seas | Total |
|-------------------------|-------|-------|-------|-----|-----|-----|----|-----|--------|-------|
| Second World War        | 360   | 285   | 228   | 70  | 83  | 14  | 1  | 11  | 1      | 1,053 |
| Korea, Malaya & FESR    | 117   | 66    | 115   | 10  | 41  | 6   | 2  | 11  | 5      | 373   |
| Vietnam                 | 111   | 50    | 91    | 13  | 21  | 12  | 3  | 9   | 11     | 321   |
| Gulf War                | 4     | 2     | 8     | 0   | 1   | 2   | 0  | 0   | 0      | 17    |
| East Timor              | 10    | 9     | 17    | 2   | 6   | 2   | 0  | 1   | 0      | 47    |
| Afghanistan             | 0     | 0     | 3     | 0   | 0   | 0   | 0  | 0   | 0      | 3     |
| War in Iraq (2003)      | 1     | 0     | 1     | 0   | 0   | 0   | 0  | 0   | 0      | 2     |
| Other Operations        | 10    | 4     | 18    | 1   | 0   | 2   | 0  | 0   | 0      | 35    |
| Peacekeeping Forces     | 29    | 23    | 63    | 10  | 13  | 8   | 1  | 8   | 1      | 156   |
| Non-operational Service | 1,555 | 868   | 2,789 | 447 | 609 | 245 | 34 | 104 | 33     | 6,684 |
| All Wars and Conflicts  | 2,182 | 1,296 | 3,311 | 552 | 770 | 290 | 40 | 139 | 50     | 8,630 |